

March 1, 2023

Crypto Leaderboard									
Rank	Name	Ticker	Price	24h	7d	30d	24h Vol \$m	MC \$m	1-Year Chart
1	Bitcoin	ВТС	\$23,707	1%	-3%	4%	31,930	457,220	~~~~
2	Ethereum	ETH	\$1,657	1%	0%	6%	8,775	199,382	~~~~
3	Tether	USDT	\$1.00	0%	0%	0%	39,567	71,109	-\
4	BNB	BNB	\$303	0%	-3%	-1%	348	47,853	~~~~~
5	USD Coin	USDC	\$1.00	0%	0%	0%	3,503	42,466	MM
6	XRP	XRP	\$0.38	1%	-3%	-3%	1,079	19,417	~~~~
7	Cardano	ADA	\$0.36	0%	-8%	-3%	265	12,688	~~~~
8	OKB	OKB	\$51.2	-1%	2%	37%	64	12,640	
9	Dogecoin	DOGE	\$0.08	0%	-4%	-7%	387	11,372	~~~~
10	Polygon	MATIC	\$1.25	1%	-10%	15%	666	11,261	~~~~

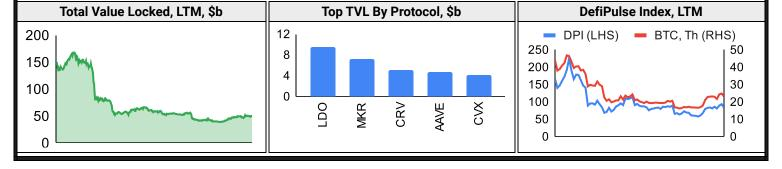
Top & Bottom Performers - Top 100 Tokens

				i		i				
24h	24h		7 Days		30 Days		90 Days		365 Days	
MKR	17%	STX	52%	CFX	325%	AGIX	1202%	AGIX	360%	
AGIX	16%	AGIX	31%	STX	265%	CFX	708%	OKB	180%	
STX	13%	MKR	19%	AGIX	223%	FET	659%	BGB	168%	
CFX	7%	DYDX	18%	WEMIX	181%	WEMIX	396%	TWT	76%	
HT	-1%	FIL	-14%	MANA	-13%	LEO	-14%	FLOW	-82%	
EGLD	-2%	AVAX	-15%	XMR	-13%	DOGE	-19%	AXS	-82%	
RPL	-2%	WEMIX	-16%	TWT	-19%	HT	-22%	OSMO	-91%	
KLAY	-8%	CFX	-30%	APT	-24%	TWT	-41%	LUNC	-100%	

Category Performance

Category	7d	30d	90d	180d	365d	Ecosystem	7d	30d	90d	180d	365d
Meme	-8%	40%	106%	116%	-28%	Gnosis Chain	-3%	27%	51%	12%	-61%
Other DeFi	2%	23%	69%	27%	-31%	Polkadot	-4%	22%	42%	16%	-50%
Scaling	-9%	19%	76%	31%	-58%	Polygon	-3%	20%	41%	18%	-48%
IoT/Data/Comp.	-5%	17%	33%	-3%	-64%	Avalanche	-1%	17%	37%	1%	-56%
DEX	0%	15%	38%	2%	-57%	Solana	-2%	17%	45%	-16%	-71%
Smart Contract	-6%	10%	39%	-5%	-58%	Tron	-1%	16%	29%	13%	-25%
Privacy	-3%	8%	26%	-3%	-55%	BSC	-5%	14%	25%	9%	-45%
CEXs	-2%	5%	27%	13%	-24%	Cosmos	-3%	13%	79%	49%	-52%
Currency	-4%	3%	18%	10%	-48%	70% _I			1-Year E	3TC Domin	ance
Lending	0%	0%	17%	-26%	-66%	50%					
Gaming/Entertaiı	-4%	-1%	34%	-18%	-69%	30%					

DeFi

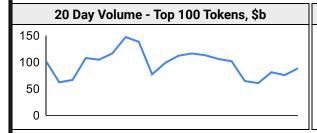




March 1, 2023

Trading Volume

Aggregate Volumes by Product, \$b					Top Derivatives Exchanges, \$m and bps				Top Spot Exchanges, \$m			
Product	1d	7d	30d	0/I	Exchange	1d Vol	O/I	Mkr	Tkr	Exchange	Score	1d Vol
Spot	26	196	873	n/a	Binance	44,626	32,978	2.0	4.0	Binance	9.9	16,903
Perpetuals	52	361	1,700	12	Bybit	9,818	3,930	1.0	6.0	Coinbase	7.7	1,195
Futures	0	4	16	1	окх	12,267	3,019	2.0	5.0	Kraken	7.5	619
Options*	1	5	29	n/a	KuCoin	1,925	1,585	2.0	6.0	KuCoin	6.8	691



Top Volu	ıme, 1d, \$m	Top Volume	, %20d Avg
USDT	34,417	MKR	263%
BTC	24,392	AGIX	207%
ETH	7,863	STX	166%
BUSD	6,129	EDGT	156%
USDC	3,672	SNX	145%

Low Volume,	%20d Avg
ZIL	33%
FLOW	44%
MINA	44%
STETH	46%
USDD	47%

Traditional Finance

Global Equity Markets*								
	US	US Grwth	UK	Germany	Japan	HK		
1D	0%	0%	-1%	-1%	0%	0%		
7D	-1%	0%	-1%	-1%	0%	-2%		
90D	-3%	0%	1%	7%	0%	0%		
365D	-8%	-14%	-2%	-3%	-10%	-10%		

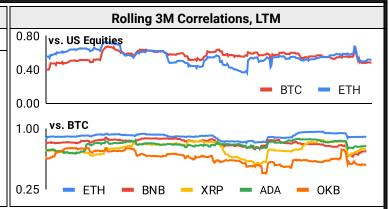
SPX vs. BTC, LTM							
50,000	8,000						
40,000	6,000						
30,000	4,000						
20,000 10,000 SPX(RHS) BTC (LHS)	2,000						
0 SIX(IXIS) = BIC (EIIS)	0						

10-Year Treasury Yields								
	US Brazil UK Germany Japan HK							
Last	3.96%	13.27%	3.83%	2.69%	0.50%	3.85%		
1d Chg	0.04	-0.04	0.00	0.06	0.00	-0.07		

Commodities & FX								
	WTI Gas Gold USD/EUR USD/JPY							
Last	76.9	2.71	1,849	0.94	136.0			
1d % Chg	-0.9%	-0.2%						

Correlations

	Intra-Crypto Correlations, LTM									
	втс	ETH	BNB	XRP	ADA	ОКВ				
втс										
ETH	0.90									
BNB	0.82	0.83								
XRP	0.74	0.76	0.75							
ADA	0.80	0.80	0.79	0.76						
ОКВ	0.61	0.61	0.62	0.55	0.58					



Crypto News

Former FTX exec Nishad Singh charged by the SEC for defrauding investors - The Block

Bitcoin miner Marathon cancels Q4 earnings call over accounting corrections - The Block

Cumberland Labs backed Hashnote launches regulated DeFi platform - The Block

Hodinaut founders propose selling the firm instead of liquidation - Cointelegraph

Jack Dorsey's decentralized Twitter rival enters app store - Cointelegraph

Platypus Finance creates compensation portal for users following \$9.1M exploit - Cointelegraph

Tel Aviv Stock Exchange moves toward offering crypto trading - Cointelegraph

France on the verge of passing stringent crypto firm licensing laws - Cointelegraph



March 1, 2023

About GSR

GSR is a global leader in digital asset trading, market making, OTC derivatives, and investments. We operate in a culture of excellence and leverage our first-rate reputation, deep relationships and proprietary trading technology to move swiftly and capitalize on market opportunities.

GSR's experienced team brings together decades of institutional trading expertise, while our industry-leading proprietary technology stack anchors everything we do.

Our main service areas are: market making; proprietary and algorithmic trading; client execution; structured products; risk management solutions; and portfolio investments.

For more information or if we can help with anything, please see <u>gsr.io</u> or contact us at gsr@gsr.io.

Follow GSR for more content:	<u>Twitter Telegram LinkedIn</u>
	Authors
Matt Kunke, Junior Strategist	<u>Twitter Telegram Linkedin</u>
Brian Rudick, Senior Strategist	<u>Twitter Telegram LinkedIn</u>

Required Disclosures

*Options volume is based on Deribit's volume in BTC/ETH/SOL and converted to \$ volume based on current prices. Market returns are based on price returns for the following ETFs: VOO, QQQ, EWU, EWG, EWJ, and EWH.

This material is provided by GSR (the "Firm") solely for informational purposes, is intended only for sophisticated, institutional investors and does not constitute an offer or commitment, a solicitation of an offer or commitment, or any advice or recommendation, to enter into or conclude any transaction (whether on the terms shown or otherwise), or to provide investment services in any state or country where such an offer or solicitation or provision would be illegal. The Firm is not and does not act as an advisor or fiduciary in providing this material.

This material is not a research report, and not subject to any of the independence and disclosure standards applicable to research reports prepared pursuant to FINRA or CFTC research rules. This material is not independent of the Firm's proprietary interests, which may conflict with the interests of any counterparty of the Firm. The Firm trades instruments discussed in this material for its own account, may trade contrary to the views expressed in this material, and may have positions in other related instruments.

Information contained herein is based on sources considered to be reliable, but is not guaranteed to be accurate or complete. Any opinions or estimates expressed herein reflect a judgment made by the author(s) as of the date of publication, and are subject to change without notice. Trading and investing in digital assets involves significant risks including price volatility and illiquidity and may not be suitable for all investors. The Firm is not liable whatsoever for any direct or consequential loss arising from the use of this material. Copyright of this material belongs to GSR. Neither this material nor any copy thereof may be taken, reproduced or redistributed, directly or indirectly, without prior written permission of GSR.

		Sources		
CoinGecko	Santiment	DefiPulse	WoldCoinIndex.com	Yahoo
CoinMarketCap	Deribit	TradingView	Investing.com	Google
		DefiLlama		