

March 7, 2023

Crypto Leaderboard									
Rank	Name	Ticker	Price	24h	7d	30d	24h Vol \$m	MC \$m	1-Year Chart
1	Bitcoin	BTC	\$22,365	0%	-5%	-3%	19,841	431,880	~~~
2	Ethereum	ETH	\$1,565	0%	-4%	-4%	6,283	188,441	~~~~
3	Tether	USDT	\$1.00	0%	0%	0%	28,686	71,613	7
4	BNB	BNB	\$286	0%	-6%	-13%	351	45,136	~~~~~
5	USD Coin	USDC	\$1.00	0%	0%	0%	3,299	43,724	y Mmn
6	XRP	XRP	\$0.37	2%	-1%	-6%	1,220	19,055	~
7	Cardano	ADA	\$0.33	-2%	-11%	-17%	216	11,452	^
8	OKB	OKB	\$45.3	-6%	-13%	1%	51	11,169	~
9	Polygon	MATIC	\$1.14	1%	-8%	-5%	385	10,311	~~~~
10	Dogecoin	DOGE	\$0.07	-1%	-9%	-20%	299	10,237	~~~~

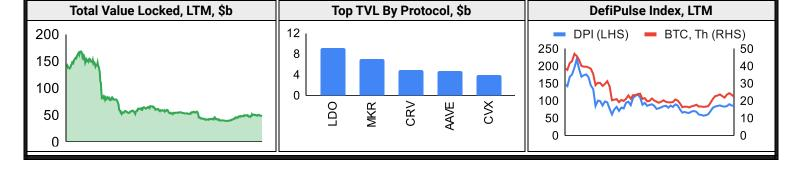
Top & Bottom Performers - Top 100 Tokens

24h		7 Days		30 🛭	30 Days		90 Days		365 Days	
FLOKI	7%	MKR	12%	STX	129%	AGIX	907%	AGIX	390%	
ENJ	4%	IMX	8%	BGB	83%	WEMIX	567%	OKB	157%	
XRP	2%	EOS	4%	FLOKI	54%	FLOKI	367%	BGB	126%	
MATIC	1%	SNX	4%	WEMIX	39%	STX	172%	TWT	91%	
MKR	-6%	RPL	-23%	LUNC	-21%	CHZ	-21%	AXS	-81%	
OKB	-6%	LDO	-23%	SHIB	-24%	HT	-22%	FLOW	-82%	
STX	-8%	KLAY	-23%	APT	-29%	DOGE	-23%	OSMO	-91%	
SNX	-9%	STX	-24%	FTM	-29%	TWT	-48%	LUNC	-100%	

Category Performance

Category	7d	30d	90d	180d	365d	Ecosystem	7d	30d	90d	180d	365d
Other DeFi	-7%	3%	51%	7%	-32%	Gnosis Chain	-5%	3%	47%	-2%	-58%
Meme	-9%	-4%	99%	105%	-22%	Tron	-4%	3%	22%	7%	-22%
CEXs	-6%	-8%	20%	3%	-26%	Avalanche	-5%	-4%	26%	-9%	-52%
Privacy	-10%	-8%	12%	-15%	-53%	Solana	-7%	-4%	36%	-26%	-70%
DEX	-7%	-8%	24%	-12%	-55%	Polkadot	-9%	-5%	27%	-1%	-50%
Smart Contract	-8%	-9%	25%	-17%	-57%	Polygon	-9%	-8%	30%	2%	-47%
Currency	-7%	-9%	9%	-2%	-45%	BSC	-11%	-13%	12%	-4%	-44%
Scaling	-11%	-9%	56%	15%	-57%	Cosmos	-9%	-13%	50%	25%	-53%
IoT/Data/Comp.	-11%	-10%	19%	-17%	-64%	70%			1-Year E	3TC Domin	ance
Lending	-4%	-13%	9%	-32%	-65%	50%					
Gaming/Entertaiı	-9%	-17%	17%	-27%	-69%	30%					_

DeFi

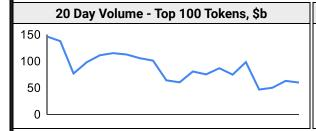




March 7, 2023

Trading Volume

Aggreg	ate Volum	Top Derivatives Exchanges, \$m and bps				Top Spot Exchanges, \$m						
Product	1d	7d	30d	0/I	Exchange	1d Vol	O/I	Mkr	Tkr	Exchange	Score	1d Vol
Spot	17	143	772	n/a	Binance	25,418	32,149	2.0	4.0	Binance	9.9	10,503
Perpetuals	31	282	1,490	11	Bybit	5,093	3,642	1.0	6.0	Coinbase	7.8	917
Futures	0	1	15	1	OKX	6,290	2,698	2.0	5.0	Kraken	7.7	612
Options*	0	4	25	n/a	KuCoin	979	1,495	2.0	6.0	KuCoin	6.7	443



Top Volu	me, 1d, \$m	Top Volume	, %20d Avg
USDT	24,064	XRP	125%
BTC	16,141	XMR	112%
ETH	4,983	USDP	111%
BUSD	4,040	MKR	109%
USDC	2,722	CUSDC	105%

_	_
Low Volume,	, %20d Avg
KLAY	30%
FLOW	31%
MINA	33%
XEC	33%
XAUT	35%

Traditional Finance

Global Equity Markets*							
	US	US Grwth	UK	Germany	Japan	HK	
1D	0%	0%	-1%	1%	2%	0%	
7D	2%	2%	1%	3%	3%	4%	
90D	3%	7%	3%	12%	5%	4%	
365D	-4%	-8%	6%	13%	-3%	-1%	

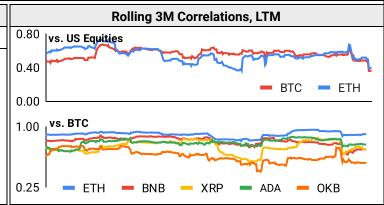
SPX vs. BTC, LTM						
50,000	8,000					
40,000	6,000					
30,000	4,000					
20,000 SPX (RHS) BTC (LHS)	2,000					
0	0					

10-Year Treasury Yields							
	US Brazil UK Germany Japan HK						
Last	3.95%	13.53%	3.84%	2.67%	0.50%	3.81%	
1d Chg	-0.04	-0.04	-0.03	-0.06	0.00	-0.07	

Commodities & FX									
	WTI Gas Gold USD/EUR USD/JPY								
Last	80.1	2.62	1,838	0.94	136.2				
1d % Chg	-0.5%	1.7%	-0.9%	0.3%	0.3%				

Correlations

	Intra-Crypto Correlations, LTM								
	втс	ETH	BNB	XRP	ADA	OKB			
втс									
ETH	0.89								
BNB	0.82	0.83							
XRP	0.74	0.75	0.74						
ADA	0.80	0.80	0.79	0.75					
ОКВ	0.61	0.61	0.62	0.55	0.59				



Crypto News

Ethereum L2 Scroll reaches \$1.8 billion valuation in new funding round: Source - The Block

WeChat integrates digital yuan into its payment platform - Cointelegraph

DAO gets legal recognition in the US as Utah DAO Act passes - Cointelegraph

Coinbase CEO hints its new layer-2 network could include AML measures - Cointelegraph

TeraWulf goes nuclear: 8,000 rigs spool up in Nautilus mining facility - Cointelegraph

Tornado Cash dev says 'sequel' to crypto mixer aims to be regulator-friendly - Cointelegraph

Yuga Labs' first Bitcoin NFT auction nets \$16.5M in 24 hours - Cointelegraph

SEC accuses Utah firm of 'fraudulent' \$18M crypto mining scheme - Cointelegraph



March 7, 2023

About GSR

GSR is a global leader in digital asset trading, market making, OTC derivatives, and investments. We operate in a culture of excellence and leverage our first-rate reputation, deep relationships and proprietary trading technology to move swiftly and capitalize on market opportunities.

GSR's experienced team brings together decades of institutional trading expertise, while our industry-leading proprietary technology stack anchors everything we do.

Our main service areas are: market making; proprietary and algorithmic trading; client execution; structured products; risk management solutions; and portfolio investments.

For more information or if we can help with anything, please see <u>gsr.io</u> or contact us at gsr@gsr.io.

Follow GSR for more content:	<u>Twitter Telegram LinkedIn</u>
	Authors
Matt Kunke, Junior Strategist	<u>Twitter Telegram Linkedin</u>
Brian Rudick, Senior Strategist	<u>Twitter</u> <u>Telegram</u> <u>LinkedIn</u>

Required Disclosures

*Options volume is based on Deribit's volume in BTC/ETH/SOL and converted to \$ volume based on current prices. Market returns are based on price returns for the following ETFs: VOO, QQQ, EWU, EWG, EWJ, and EWH.

This material is provided by GSR (the "Firm") solely for informational purposes, is intended only for sophisticated, institutional investors and does not constitute an offer or commitment, a solicitation of an offer or commitment, or any advice or recommendation, to enter into or conclude any transaction (whether on the terms shown or otherwise), or to provide investment services in any state or country where such an offer or solicitation or provision would be illegal. The Firm is not and does not act as an advisor or fiduciary in providing this material.

This material is not a research report, and not subject to any of the independence and disclosure standards applicable to research reports prepared pursuant to FINRA or CFTC research rules. This material is not independent of the Firm's proprietary interests, which may conflict with the interests of any counterparty of the Firm. The Firm trades instruments discussed in this material for its own account, may trade contrary to the views expressed in this material, and may have positions in other related instruments.

Information contained herein is based on sources considered to be reliable, but is not guaranteed to be accurate or complete. Any opinions or estimates expressed herein reflect a judgment made by the author(s) as of the date of publication, and are subject to change without notice. Trading and investing in digital assets involves significant risks including price volatility and illiquidity and may not be suitable for all investors. The Firm is not liable whatsoever for any direct or consequential loss arising from the use of this material. Copyright of this material belongs to GSR. Neither this material nor any copy thereof may be taken, reproduced or redistributed, directly or indirectly, without prior written permission of GSR.

		Sources		
CoinGecko	Santiment	DefiPulse	WoldCoinIndex.com	Yahoo
CoinMarketCap	Deribit	TradingView	Investing.com	Google
		DefiLlama		