

March 9, 2023

	Crypto Leaderboard											
Rank	Name	Ticker	Price	24h	7d	30d	24h Vol \$m	MC \$m	1-Year Chart			
1	Bitcoin	BTC	\$21,769	-1%	-8%	-7%	28,623	420,517	~~~~			
2	Ethereum	ETH	\$1,543	-1%	-7%	-8%	8,270	185,962	~~~~			
3	Tether	USDT	\$1.00	0%	0%	0%	36,530	71,837	~~~~			
4	BNB	BNB	\$291	1%	-4%	-13%	403	45,878	~~~~			
5	USD Coin	USDC	\$1.00	0%	0%	0%	3,125	43,303	Mm			
6	XRP	XRP	\$0.40	1%	3%	-2%	1,767	20,195	~~~~			
7	Cardano	ADA	\$0.32	0%	-11%	-20%	292	11,279	~~~~			
8	Dogecoin	DOGE	\$0.07	-1%	-12%	-22%	382	10,020	2mm			
9	Polygon	MATIC	\$1.09	0%	-13%	-15%	678	9,844	~~~~			
10	Lido	STETH	\$1,542	0%	-7%	-7%	15	8,883	~~~~			

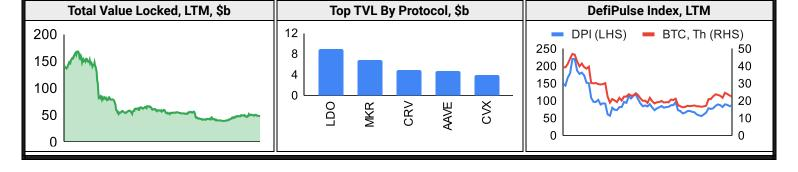
Top & Bottom Performers - Top 100 Tokens

24h		7 Days		30 [30 Days		ays	365 Days	
KLAY	11%	XRP	3%	CFX	181%	CFX	612%	AGIX	321%
FIL	9%	LEO	1%	STX	106%	AGIX	589%	OKB	132%
APT	8%	USDD	1%	BGB	61%	STX	143%	BGB	115%
RNDR	6%	FRAX	0%	NEO	20%	APT	136%	TWT	61%
SNX	-5%	MINA	-26%	SAND	-36%	CHZ	-24%	NEAR	-84%
FXS	-5%	FXS	-28%	FTM	-36%	HT	-24%	FLOW	-84%
IMX	-7%	AGIX	-30%	GRT	-38%	DOGE	-25%	OSMO	-92%
CVX	-8%	STX	-34%	RNDR	-46%	TWT	-54%	LUNC	-100%

Category Performance

	category i errormanoc										
Category	7d	30d	90d	180d	365d	Ecosystem	7d	30d	90d	180d	365d
CEXs	-7%	-10%	14%	-2%	-31%	Tron	-6%	-4%	17%	-1%	-29%
Other DeFi	-15%	-12%	40%	-5%	-42%	Gnosis Chain	-13%	-11%	37%	-13%	-63%
Currency	-8%	-12%	6%	-12%	-50%	Polkadot	-15%	-14%	17%	-12%	-56%
Smart Contract	-13%	-16%	18%	-26%	-61%	Avalanche	-12%	-16%	17%	-19%	-59%
Meme	-12%	-16%	80%	70%	-32%	Polygon	-14%	-19%	20%	-9%	-53%
Privacy	-15%	-16%	4%	-23%	-61%	Solana	-15%	-19%	30%	-36%	-57%
Scaling	-15%	-16%	48%	0%	-62%	BSC	-13%	-21%	6%	-14%	-49%
DEX	-13%	-20%	17%	-21%	-62%	Cosmos	-14%	-24%	28%	8%	-59%
IoT/Data/Comp.	-14%	-21%	12%	-26%	-68%	70% _I			1-Year E	3TC Domin	ance
Lending	-11%	-22%	6%	-38%	-68%	50%					
Gaming/Entertain	-15%	-28%	11%	-35%	-54%	30%					

DeFi

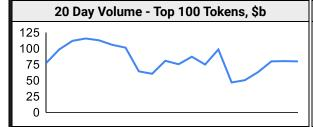




March 9, 2023

Trading Volume

Aggrega	Aggregate Volumes by Product, \$b					Top Derivatives Exchanges, \$m and bps					Top Spot Exchanges, \$m		
Product	1d	7d	30d	0/I	Exchange	1d Vol	O/I	Mkr	Tkr	Exchange	Score	1d Vol	
Spot	23	136	749	n/a	Binance	40,753	32,795	2.0	4.0	Binance	9.9	14,366	
Perpetuals	47	271	1,450	12	Bybit	8,784	3,810	1.0	6.0	Coinbase	7.8	1,290	
Futures	0	1	14	1	OKX	11,321	2,482	2.0	5.0	Kraken	7.5	536	
Options*	1	5	25	n/a	KuCoin	1,830	1,573	2.0	6.0	KuCoin	6.8	535	

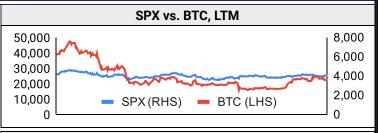


Top Volu	me, 1d, \$m	Top Volume	, %20d Avg
USDT	31,209	XAUT	394%
BTC	22,609	XRD	204%
ETH	7,122	XRP	164%
BUSD	5,048	BTT	160%
USDC	3,080	SHIB	144%

Low Volume,	%20d Avg
NEO	33%
LEO	41%
XEC	43%
ZIL	49%
XTZ	49%

Traditional Finance

	Global Equity Markets*										
	US US Grwth UK Germany Japan HK										
1D	0%	0%	1%	1%	1%	-1%					
7D	0%	1%	-1%	1%	3%	-2%					
90D	1%	6%	2%	10%	4%	-2%					
365D	-7%	-11%	0%	0%	-4%	-3%					

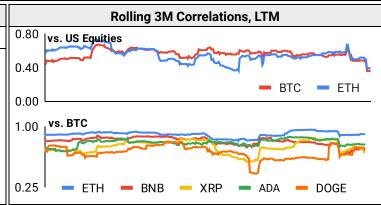


	10-Year Treasury Yields									
	US Brazil UK Germany Japan HK									
Last	3.96%	13.35%	3.80%	2.65%	0.50%	3.81%				
1d Chg	-0.02	-0.04	0.04	0.00	0.00	-0.07				

Commodities & FX										
WTI Gas Gold USD/EUR USD/JPY										
Last	77.8	2.62	1,835	0.95	136.2					
1d % Chg	1.5%	2.8%	0.9%	-0.3%	-0.9%					

Correlations

	Intra-Crypto Correlations, LTM										
	втс	ETH	BNB	XRP	ADA	DOGE					
втс											
ETH	0.90										
BNB	0.82	0.83									
XRP	0.74	0.75	0.74								
ADA	0.80	0.80	0.79	0.75							
DOGE	0.66	0.67	0.65	0.60	0.66						



Crypto News

Silvergate will liquidate bank, wind down operations - The Block

OpenSea, ConsenSys among prized crypto startups with shares available at big discounts - The Block

Blur bid incentives appear to skew market, offers on NFTs above 'buy now' prices - The Block

Delegate Cash: The protocol trying to save Bored Ape owners from themselves - The Block

Former Jane Street, PIMCO traders raise \$15M for ZK proof-of-solvency protocol - Cointelegraph

Alameda Research to sell interest in Sequoia Capital to Abu Dhabi for \$45M - Cointelegraph

Mt. Gox registration deadline pushed for another month - Cointelegraph

Judge refuses to consolidate class-action lawsuits against FTX - Cointelegraph



March 9, 2023

About GSR

GSR is a global leader in digital asset trading, market making, OTC derivatives, and investments. We operate in a culture of excellence and leverage our first-rate reputation, deep relationships and proprietary trading technology to move swiftly and capitalize on market opportunities.

GSR's experienced team brings together decades of institutional trading expertise, while our industry-leading proprietary technology stack anchors everything we do.

Our main service areas are: market making; proprietary and algorithmic trading; client execution; structured products; risk management solutions; and portfolio investments.

For more information or if we can help with anything, please see <u>gsr.io</u> or contact us at gsr@gsr.io.

Follow GSR for more content:	<u>Twitter Telegram LinkedIn</u>
	Authors
Matt Kunke, Junior Strategist Brian Rudick, Senior Strategist	Twitter Telegram Linkedin Twitter Telegram LinkedIn

Required Disclosures

*Options volume is based on Deribit's volume in BTC/ETH/SOL and converted to \$ volume based on current prices. Market returns are based on price returns for the following ETFs: VOO, QQQ, EWU, EWG, EWJ, and EWH.

This material is provided by GSR (the "Firm") solely for informational purposes, is intended only for sophisticated, institutional investors and does not constitute an offer or commitment, a solicitation of an offer or commitment, or any advice or recommendation, to enter into or conclude any transaction (whether on the terms shown or otherwise), or to provide investment services in any state or country where such an offer or solicitation or provision would be illegal. The Firm is not and does not act as an advisor or fiduciary in providing this material.

This material is not a research report, and not subject to any of the independence and disclosure standards applicable to research reports prepared pursuant to FINRA or CFTC research rules. This material is not independent of the Firm's proprietary interests, which may conflict with the interests of any counterparty of the Firm. The Firm trades instruments discussed in this material for its own account, may trade contrary to the views expressed in this material, and may have positions in other related instruments.

Information contained herein is based on sources considered to be reliable, but is not guaranteed to be accurate or complete. Any opinions or estimates expressed herein reflect a judgment made by the author(s) as of the date of publication, and are subject to change without notice. Trading and investing in digital assets involves significant risks including price volatility and illiquidity and may not be suitable for all investors. The Firm is not liable whatsoever for any direct or consequential loss arising from the use of this material. Copyright of this material belongs to GSR. Neither this material nor any copy thereof may be taken, reproduced or redistributed, directly or indirectly, without prior written permission of GSR.

		Sources		
CoinGecko	Santiment	DefiPulse	WoldCoinIndex.com	Yahoo
CoinMarketCap	Deribit	TradingView	Investing.com	Google
		DefiLlama		