

	Crypto Leaderboard										
Rank	Name	Ticker	Price	24h	7d	30d	24h Vol \$m	MC \$m	1-Year Chart		
1	Bitcoin	BTC	\$30,343	3%	2%	8%	16,754	588,074	`~~~		
2	Ethereum	ETH	\$2,112	2%	11%	18%	10,082	252,313	~~~~~		
3	Tether	USDT	\$1.00	0%	0%	0%	28,414	81,059	~~~~^		
4	BNB	BNB	\$345	1%	8%	2%	872	54,491	\\\\\\\\\\\\\\\\\\\\\\\\\\\\\\\\\\\\\\		
5	USD Coin	USDC	\$1.00	0%	0%	0%	3,759	31,578	Mm		
6	XRP	XRP	\$0.52	2%	1%	34%	1,051	27,028	~~~~		
7	Cardano	ADA	\$0.45	1%	12%	29%	412	15,643	~~~~~		
8	Dogecoin	DOGE	\$0.09	-1%	10%	25%	1,201	13,020	Lundow		
9	Lido stETH	STETH	\$2,108	2%	11%	18%	22	12,739	~~~~		
10	Polygon	MATIC	\$1.18	0%	5%	1%	350	10,875	\		

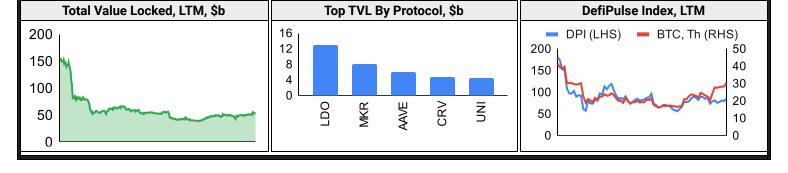
Top & Bottom F	Performers - To	p 100 Tokens
----------------	-----------------	--------------

			<u>-</u>		<u> </u>				
24h		7 Days		30 Days		90 Days		365 Days	
XRD	43%	XRD	128%	XRD	171%	CFX	1334%	AGIX	175%
ICP	13%	INJ	44%	INJ	111%	INJ	512%	OKB	171%
ARB	10%	ARB	42%	KAS	72%	KAS	378%	CFX	84%
SNX	8%	woo	42%	CSPR	46%	RNDR	281%	INJ	78%
LRC	-2%	STX	-6%	AGIX	-16%	BTT	-13%	FLOW	-82%
LEO	-2%	BGB	-8%	CFX	-19%	BSV	-14%	CRO	-83%
RPL	-2%	CFX	-15%	IMX	-20%	HT	-19%	NEAR	-85%
INJ	-3%	KAS	-19%	STX	-25%	LUNC	-21%	LUNC	-100%

^ .	D	
L'atedori	<i>r</i> Performanc	_
Catedon	i citoiillaile	

					<u> </u>						
Category	7d	30d	90d	180d	365d	Ecosystem	7d	30d	90d	180d	365d
Other DeFi	11%	17%	76%	65%	-26%	BSC	10%	23%	69%	46%	-43%
Meme	14%	13%	103%	156%	-28%	Cosmos	11%	14%	55%	78%	-47%
Currency	3%	11%	23%	24%	-42%	Polygon	9%	10%	49%	41%	-46%
DEX	6%	10%	48%	29%	-59%	Avalanche	11%	10%	32%	20%	-54%
Smart Contract	8%	8%	33%	24%	-58%	Gnosis Chain	9%	5%	51%	34%	-57%
Gaming/Entertai	11%	7%	22%	10%	-69%	Solana	9%	5%	37%	3%	-73%
CEXs	11%	6%	19%	13%	-24%	Polkadot	8%	4%	34%	18%	-56%
IoT/Data/Comp.	7%	6%	24%	9%	-63%	Tron	-1%	-2%	15%	-3%	-37%
Privacy	5%	4%	7%	2%	-63%	70%			1-Year E	3TC Domin	ance
Lending	3%	4%	-1%	-26%	-71%	50%					
Scaling	11%	2%	60%	77%	-55%	30%					

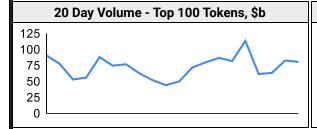
DeFi





Trading Volume

Aggreg	ate Volum	Top Derivatives Exchanges, \$m and bps				Top Spot Exchanges, \$m						
Product	1d	7d	30d	0/I	Exchange	1d Vol	O/I	Mkr	Tkr	Exchange	Score	1d Vol
Spot	23	164	811	n/a	Binance	47,008	41,888	2.0	4.0	Binance	9.9	11,578
Perpetuals	63	379	2,020	19	Bybit	10,987	5,698	1.0	6.0	Coinbase	8.1	1,299
Futures	0	2	9	0	окх	14,303	3,557	2.0	5.0	Kraken	7.8	607
Options*	1	7	33	n/a	KuCoin	2,105	2,137	2.0	6.0	KuCoin	7.3	811



e, %20d Avg
279%
268%
262%
257%
240%

Low Volume	, %20d Avg
WBT	37%
STX	55%
KLAY	57%
KAS	58%
HBAR	59%

Traditional Finance

	Global Equity Markets*										
	US USGrwth UK Germany Japan HK										
1D 7D 90D 365D	0%	0%	0%	-1%	0%	1%					
7D	1%	1%	1%	1%	1%	0%					
90D	6%	15%	3%	5%	2%	-3%					
365D	-6%	-6%	-1%	7%	2%	-4%					

	SPX vs. BTC, LTM							
50,000		8,000						
40,000	m e	6,000						
30,000	Landy	4,000						
20,000	the same of the sa	,						
10,000	SPX (RHS) BTC (LHS)	2,000						
l ol	, , , , , ,	0						
-								

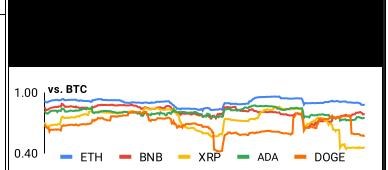
	10-Year Treasury Yields										
	US Brazil UK Germany Japan HK										
Last	3.59%	12.32%	3.77%	2.46%	0.47%	3.09%					
1d Chg	1d Chg 0.00 -0.10 0.08 - 0.02 -0.01 -0.06										

Commodities & FX											
WTI Gas Gold USD/EUR USD/JPY											
Last	80.3	2.27	2,015	0.91	134.2						
1d % Chg	1d % Chg -0.7% -0.1% 0.4% -0.3% -0.2%										

Rolling 3M Correlations, LTM

Correlations

Intra-Crypto Correlations, LTM						
	втс	ETH	BNB	XRP	ADA	DOGE
втс						
ETH	0.89					
BNB	0.81	0.82				
XRP	0.69	0.72	0.68			
ADA	0.79	0.80	0.77	0.75		
DOGE	0.64	0.67	0.63	0.57	0.66	



Crypto News

SEC sues yet another crypto company — this time it's Bittrex — in latest challenge for industry - The Block

New stablecoin bill draft introduced in US House of Representatives - The Block

Shaquille O'Neal hides in plain sight as lawyers try (and fail) to serve him in FTX lawsuit - The Block

Silk Road hacker sentenced for multibillion dollar bitcoin fraud - The Block

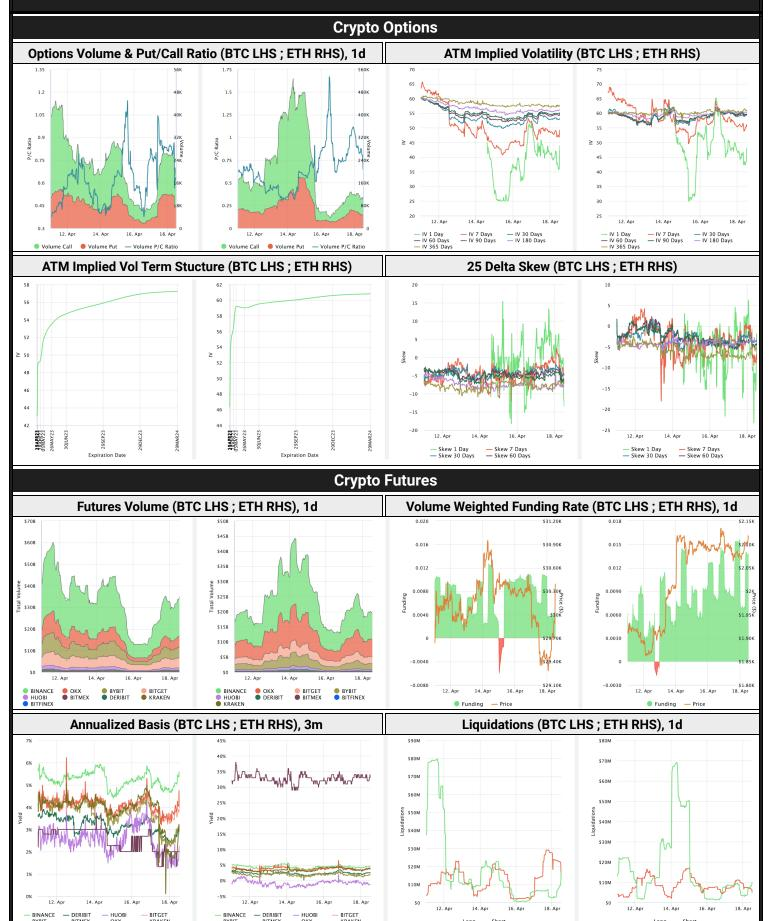
Total Arbitrum accounts surpass 5M after airdrop hype: Report - Cointelegraph

All eyes are on stablecoins: Law Decoded, April 10-17 - Cointelegraph

KyberSwap announces potential vulnerability, tells LPs to withdraw ASAP - Cointelegraph

Bitcoin sparks liquidations as analyst says BTC price may dip 12% more - Cointelegraph







About GSR

GSR is a global leader in digital asset trading, market making, OTC derivatives, and investments. We operate in a culture of excellence and leverage our first-rate reputation, deep relationships and proprietary trading technology to move swiftly and capitalize on market opportunities.

GSR's experienced team brings together decades of institutional trading expertise, while our industry-leading proprietary technology stack anchors everything we do.

Our main service areas are: market making; proprietary and algorithmic trading; client execution; structured products; risk management solutions; and portfolio investments.

For more information or if we can help with anything, please see gsr.io or contact us at gsr@gsr.io.

Follow GSR for more content: <u>Twitter Telegram LinkedIn</u>

Authors

Matt Kunke, Research Analyst <u>Twitter</u> <u>Telegram Linkedin</u>
Brian Rudick, Senior Strategist <u>Twitter</u> <u>Telegram LinkedIn</u>

Required Disclosures

This material is provided by GSR (the "Firm") solely for informational purposes, is intended only for sophisticated, institutional investors and does not constitute an offer or commitment, a solicitation of an offer or commitment, or any advice or recommendation, to enter into or conclude any transaction (whether on the terms shown or otherwise), or to provide investment services in any state or country where such an offer or solicitation or provision would be illegal. The Firm is not and does not act as an advisor or fiduciary in providing this material.

This material is not a research report, and not subject to any of the independence and disclosure standards applicable to research reports prepared pursuant to FINRA or CFTC research rules. This material is not independent of the Firm's proprietary interests, which may conflict with the interests of any counterparty of the Firm. The Firm trades instruments discussed in this material for its own account, may trade contrary to the views expressed in this material, and may have positions in other related instruments.

Information contained herein is based on sources considered to be reliable, but is not guaranteed to be accurate or complete. Any opinions or estimates expressed herein reflect a judgment made by the author(s) as of the date of publication, and are subject to change without notice. Trading and investing in digital assets involves significant risks including price volatility and illiquidity and may not be suitable for all investors. The Firm is not liable whatsoever for any direct or consequential loss arising from the use of this material. Copyright of this material belongs to GSR. Neither this material nor any copy thereof may be taken, reproduced or redistributed, directly or indirectly, without prior written permission of GSR.

Sources

*All options data is based on Deribit and Options-based graphs are from Laevitas based on Deribit data. Market returns are based on price returns for the following ETFs: VOO, QQQ, EWU, EWG, EWJ, and EWH.

CoinGecko Santiment DefiLlama CoinMarketCap Laevitas

Investing.com Google Finance TradingView Deribit WoldCoinIndex.com