

	Crypto Leaderboard									
Rank	Name	Ticker	Price	24h	7d	30d	24h Vol \$m	MC \$m	1-Year Chart	
1	Bitcoin	BTC	\$29,289	1%	4%	3%	22,136	566,915	١	
2	Ethereum	ETH	\$1,902	1%	-2%	6%	13,273	228,984	<u>ــــــــــــــــــــــــــــــــــــ</u>	
3	Tether	USDT	\$1.00	0%	0%	0%	29,642	81,670	√	
4	BNB	BNB	\$322	-2%	1%	3%	1,896	50,815	h	
5	USD Coin	USDC	\$1.00	0%	0%	0%	5,208	30,535	M	
6	XRP	XRP	\$0.47	3%	-1%	-13%	1,770	24,375	L	
7	Cardano	ADA	\$0.40	-1%	1%	6%	333	14,126	h	
8	Lido stETH	STETH	\$1,897	1%	-2%	6%	11	11,738	\\\\\\\\\\\\\\\\\\\\\\\\\\\\\\\\\\\\\\	
9	Dogecoin	DOGE	\$0.08	1%	-5%	6%	358	11,136	Lundron	
10	Polygon	MATIC	\$0.99	0%	-5%	-12%	350	9,173		

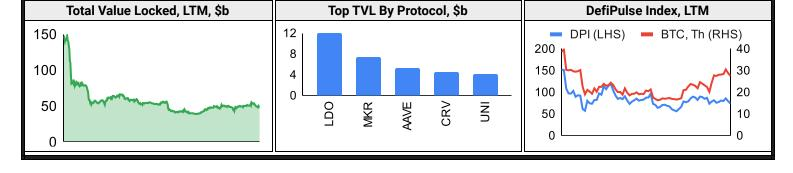
Top & Bottom Performers - Top 100 Tokens

24h		7 Days		30 Days		90 Days		365 Days	
RNDR	12%	RNDR	31%	XRD	169%	KAS	426%	OKB	149%
ICP	10%	XRD	15%	INJ	97%	CFX	413%	CFX	115%
CAKE	7%	CRO	14%	RNDR	94%	INJ	242%	INJ	107%
IMX	5%	KAS	14%	CSPR	48%	STX	148%	RNDR	60%
STX	-2%	SNX	-10%	ALGO	-22%	APE	-33%	FLOW	-83%
INJ	-3%	OKB	-11%	CFX	-24%	TWT	-34%	APE	-83%
FXS	-3%	OP	-12%	CAKE	-25%	LUNC	-37%	NEAR	-85%
EGLD	-3%	CAKE	-18%	STX	-27%	APT	-44%	LUNC	-100%

Category Performance

	outegory i crioimance										
Category	7d	30d	90d	180d	365d	Ecosystem	7d	30d	90d	180d	365d
Other DeFi	2%	7%	21%	33%	-30%	BSC	1%	6%	17%	18%	-43%
Lending	8%	7%	-14%	-32%	-72%	Cosmos	2%	4%	7%	40%	-47%
CEXs	0%	5%	-1%	-2%	-28%	Polygon	2%	0%	6%	12%	-48%
Meme	5%	4%	30%	60%	-12%	Avalanche	0%	0%	-1%	-5%	-57%
IoT/Data/Comp.	1%	-2%	-8%	-13%	-65%	Tron	1%	-2%	-1%	-6%	-38%
Gaming/Entertai	0%	-4%	-20%	-20%	-72%	Polkadot	-1%	-6%	-5%	-2%	-60%
Smart Contract	1%	-5%	-5%	-6%	-60%	Gnosis Chain	1%	-6%	5%	3%	-63%
Currency	2%	-6%	-1%	6%	-43%	Solana	-4%	-8%	-11%	-21%	-76%
DEX	-3%	-8%	-1%	-5%	-64%	70%			1-Year E	BTC Domin	ance
Scaling	-5%	-10%	-3%	18%	-57%	50%					
Privacy	1%	-12%	-17%	-16%	-64%	30%					

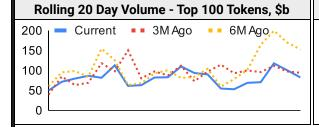
DeFi





Trading Volume

Aggregate Volumes by Product, \$b					Top Derivatives Exchanges, \$m and bps				Top Spot Exchanges, \$m			
Product	1d	7d	30d	0/I	Exchange	1d Vol	O/I	Mkr	Tkr	Exchange	Score	1d Vol
Spot	20	158	689	n/a	Binance	50,023	34,567	2.0	4.0	Binance	9.9	10,274
Perpetuals	63	412	1,840	16	Bybit	11,699	4,608	1.0	6.0	Coinbase	8.5	1,206
Futures	0	2	8	0	окх	13,745	3,219	2.0	5.0	Kraken	8.0	598
Options*	1	6	29	n/a	KuCoin	2,458	1,798	2.0	6.0	KuCoin	7.5	658

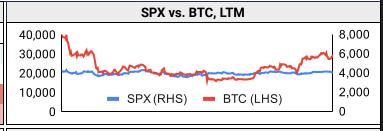


Top Volu	me, 1d, \$m	Top Volume	e, %20d Avg
USDT	30,565	CRO	1689%
BTC	21,608	ETC	24752%
ETH	10,590	LINK	14923%
USDC	4,259	RPL	276%
BUSD	3,156	EGLD	2281%

Low Volume, %20d Avg							
BIT	1461%						
OKB	2274%						
ZIL	11087%						
STETH	404%						
DOGE	24613%						

Traditional Finance

	Global Equity Markets*									
	US	US Grwth	UK	Germany	Japan	HK				
1D 7D 90D 365D	2%	3%	1%	1%	2%	1%				
7D	0%	1%	0%	0%	1%	1%				
90D	3%	10%	4%	5%	1%	-7%				
365D	-4%	-2%	4%	11%	4%	-4%				

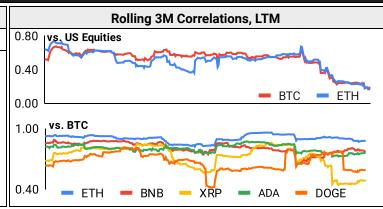


10-Year Treasury Yields											
	US Brazil UK Germany Japan HK										
Last	3.45%	12.28%	3.76%	2.35%	0.39%	3.08%					
1d Chg	1d Chg -0.08 -0.08 -0.04 -0.11 -0.01 -0.06										

Commodities & FX										
	WTI Gas Gold USD/EUR USD/JPY									
Last	74.9	2.39	1,995	0.91	136.0					
1d % Chg	0.2%	1.4%	-0.2%	0.2%	1.6%					

Correlations

	Intra-Crypto Correlations, LTM										
	втс	BTC ETH BNB XRP ADA DOGE									
втс											
ETH	0.88										
BNB	0.80	0.81									
XRP	0.69	0.72	0.68								
ADA	0.79	0.80	0.77	0.75							
DOGE	0.65	0.68	0.64	0.58	0.66						



Crypto News

Google Cloud to support Polygon to help grow ecosystem - The Block

<u>Dymension and Evmos are testing an EVM rollup for the Cosmos ecosystem - The Block</u>

Crypto security firm vows refunds for victims of Merlin DEX scam after auditing code - The Block

Binance to reenter Japan via acquired regulated exchange SEBC - Cointelegraph

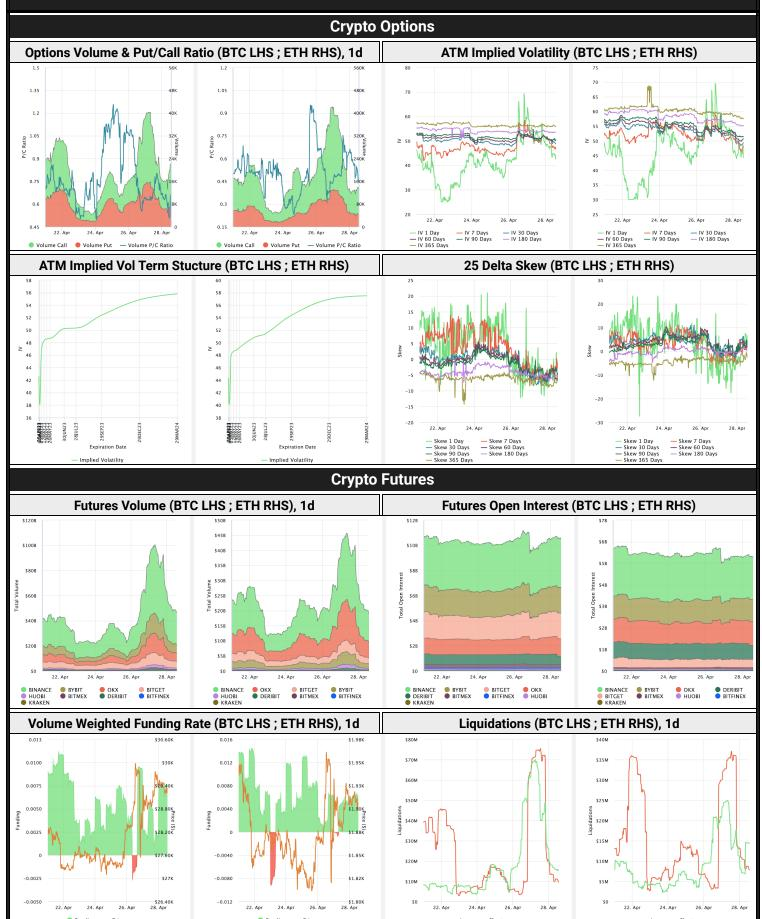
Revolut taps Koinly for automated cryptocurrency tax reports - Cointelegraph

Former FTX exec Ryan Salame's home searched by FBI: Report - Cointelegraph

Coinbase execs respond to SEC's Wells notice in person and on video - Cointelegraph

Robinhood launches fiat-to-crypto on-ramp for self-custody wallets and DApps - Cointelegraph







About GSR

GSR is a global leader in digital asset trading, market making, OTC derivatives, and investments. We operate in a culture of excellence and leverage our first-rate reputation, deep relationships and proprietary trading technology to move swiftly and capitalize on market opportunities.

GSR's experienced team brings together decades of institutional trading expertise, while our industry-leading proprietary technology stack anchors everything we do.

Our main service areas are: market making; proprietary and algorithmic trading; client execution; structured products; risk management solutions; and portfolio investments.

For more information or if we can help with anything, please see gsr.io or contact us at gsr@gsr.io.

Follow GSR for more content: <u>Twitter Telegram LinkedIn</u>

Authors

Matt Kunke, Research Analyst <u>Twitter</u> <u>Telegram Linkedin</u>
Brian Rudick, Senior Strategist <u>Twitter</u> <u>Telegram LinkedIn</u>

Required Disclosures

This material is provided by GSR (the "Firm") solely for informational purposes, is intended only for sophisticated, institutional investors and does not constitute an offer or commitment, a solicitation of an offer or commitment, or any advice or recommendation, to enter into or conclude any transaction (whether on the terms shown or otherwise), or to provide investment services in any state or country where such an offer or solicitation or provision would be illegal. The Firm is not and does not act as an advisor or fiduciary in providing this material.

This material is not a research report, and not subject to any of the independence and disclosure standards applicable to research reports prepared pursuant to FINRA or CFTC research rules. This material is not independent of the Firm's proprietary interests, which may conflict with the interests of any counterparty of the Firm. The Firm trades instruments discussed in this material for its own account, may trade contrary to the views expressed in this material, and may have positions in other related instruments.

Information contained herein is based on sources considered to be reliable, but is not guaranteed to be accurate or complete. Any opinions or estimates expressed herein reflect a judgment made by the author(s) as of the date of publication, and are subject to change without notice. Trading and investing in digital assets involves significant risks including price volatility and illiquidity and may not be suitable for all investors. The Firm is not liable whatsoever for any direct or consequential loss arising from the use of this material. Copyright of this material belongs to GSR. Neither this material nor any copy thereof may be taken, reproduced or redistributed, directly or indirectly, without prior written permission of GSR.

Sources

*All options data is based on Deribit and Options-based graphs are from Laevitas based on Deribit data. Market returns are based on price returns for the following ETFs: VOO, QQQ, EWU, EWG, EWJ, and EWH.

CoinGecko Santiment DefiLlama CoinMarketCap Laevitas

Investing.com Google Finance TradingView Deribit WoldCoinIndex.com