

	Crypto Leaderboard										
Rank	Name	Ticker	Price	24h	7d	30d	24h Vol \$m	MC \$m	1-Year Chart		
1	Bitcoin	BTC	\$28,197	-2%	-7%	3%	21,293	545,970	h		
2	Ethereum	ETH	\$1,914	-3%	-5%	10%	12,795	230,699	\\\\\\\\\\\\\\\\\\\\\\\\\\\\\\\\\\\\\\		
3	Tether	USDT	\$1.00	0%	0%	0%	33,084	81,471	\\		
4	BNB	BNB	\$328	1%	1%	2%	602	51,715	h		
5	USD Coin	USDC	\$1.00	0%	0%	0%	5,026	30,964	Manny		
6	XRP	XRP	\$0.47	-5%	-9%	11%	1,612	24,210	L		
7	Cardano	ADA	\$0.40	-4%	-6%	11%	459	14,054	h		
8	Dogecoin	DOGE	\$0.08	-9%	-4%	13%	1,661	11,679	Lundon		
9	Lido stETH	STETH	\$1,917	-2%	-5%	10%	37	11,659	\\\\\\\\\\\\\\\\\\\\\\\\\\\\\\\\\\\\\\		
10	Polygon	MATIC	\$1.04	-4%	-8%	-6%	389	9,619	L		

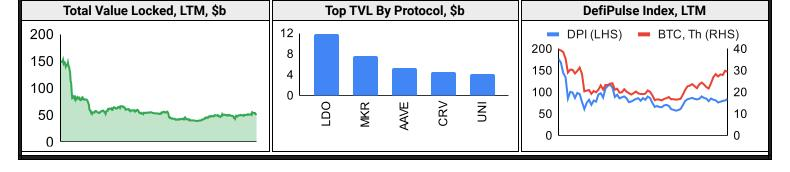
Top & Bottom Performers - Top 100 Tokens

24h		7 Days		30 Days		90 Days		365 Days	
ZIL	5%	OKB	22%	XRD	125%	CFX	1092%	OKB	179%
BSV	3%	BABYDOGE	17%	INJ	88%	INJ	345%	CFX	97%
TON	1%	INJ	15%	KAS	59%	KAS	313%	INJ	55%
BNB	1%	RNDR	13%	WOO	40%	RNDR	168%	RPL	44%
BABYDOGE	-9%	CFX	-17%	CFX	-15%	FLR	-23%	CRO	-83%
ICP	-9%	BGB	-17%	APT	-16%	APE	-27%	FLOW	-83%
RNDR	-12%	STX	-19%	IMX	-17%	HT	-27%	NEAR	-87%
XRD	-21%	KAS	-23%	STX	-38%	LUNC	-36%	LUNC	-100%

Category Performance

Category	7d	30d	90d	180d	365d	Ecosystem	7d	30d	90d	180d	365d
Other DeFi	-6%	11%	38%	42%	-34%	BSC	-9%	17%	35%	26%	-49%
CEXs	-4%	6%	5%	7%	-25%	Cosmos	-10%	8%	21%	52%	-52%
IoT/Data/Comp.	-8%	4%	0%	-6%	-67%	Polygon	-9%	6%	18%	21%	-52%
Meme	-7%	4%	62%	113%	-38%	Avalanche	-4%	5%	9%	5%	-58%
DEX	-9%	4%	16%	9%	-65%	Tron	-3%	3%	6%	-2%	-44%
Smart Contract	-8%	3%	7%	5%	-62%	Polkadot	-9%	-1%	9%	5%	-62%
Gaming/Entertai	-9%	2%	-6%	-8%	-73%	Gnosis Chain	-11%	-2%	19%	12%	-63%
Currency	-8%	1%	2%	9%	-46%	Solana	-8%	-2%	7%	-12%	-76%
Privacy	-9%	-2%	-12%	-11%	-67%	70%			1-Year E	3TC Domin	ance
Lending	-10%	-3%	-18%	-36%	-74%	50%					
Scaling	-7%	-3%	22%	41%	-59%	30%					

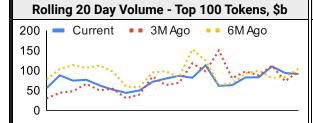
DeFi





Trading Volume

Aggregate Volumes by Product, \$b				Top Derivatives Exchanges, \$m and bps				Top Spot Exchanges, \$m				
Product	1d	7d	30d	0/I	Exchange	1d Vol	O/I	Mkr	Tkr	Exchange	Score	1d Vol
Spot	26	161	707	n/a	Binance	56,009	37,140	2.0	4.0	Binance	9.9	12,341
Perpetuals	70	380	1,820	16	Bybit	13,255	4,860	1.0	6.0	Coinbase	8.2	1,488
Futures	0	1	8	0	окх	17,140	3,083	2.0	5.0	Kraken	7.8	615
Options*	1	6	30	n/a	KuCoin	2,888	1,882	2.0	6.0	KuCoin	7.2	866

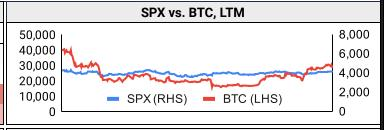


Top Volui	me, 1d, \$m	Top Volume	e, %20d Avg
USDT	35,055	ZIL	1460%
втс	20,854	RNDR	2128%
ETH	11,633	FRAX	283%
USDC	5,464	BTT	662%
BUSD	3,232	CRO	888%

Low Volume	, %20d Avg
WBT	727%
KLAY	978%
CHZ	3085%
HT	921%
NEO	2970%

Traditional Finance

Global Equity Markets*											
	US US Grwth UK Germany Japan HK										
1D 7D 90D	-1%	-1%	0%	-1%	0%	0%					
7D	0%	-1%	0%	-1%	0%	0%					
90D	3%	9%	3%	4%	2%	-8%					
365D	-6%	-5%	0%	5%	2%	-4%					

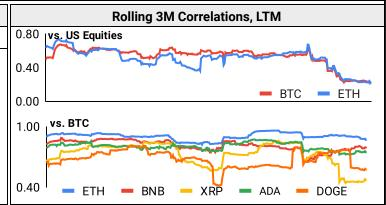


10-Year Treasury Yields										
	US Brazil UK Germany Japan HK									
Last	3.53%	12.60%	3.78%	2.47%	0.46%	3.07%				
1d Chg	-0.02	-0.12	0.02	0.03	-0.01	-0.06				

Commodities & FX									
	WTI	Gas	Gold	USD/EUR	USD/JPY				
Last	77.8	2.23	2,001	0.91	133.7				
1d % Chg	0.5%	-0.7%	-0.9%	-0.1%	-0.4%				

Correlations

	Intra-Crypto Correlations, LTM											
	втс	BTC ETH BNB XRP ADA DOGE										
втс												
ETH	0.89											
BNB	0.81	0.82										
XRP	0.69	0.72	0.68									
BNB XRP ADA	0.79	0.80	0.77	0.75								
DOGE	0.64	0.67	0.63	0.57	0.66							



Crypto News

Bitcoin Racing Team Enters Porsche Carrera Cup - Bitcoin Magazine

Do Kwon charged with using false passport in Montenegro: DL News - The Block

European Union's landmark crypto regulation passes parliamentary vote - The Block

Tornado Cash developer Alexey Pertsev freed pending trial - The Block

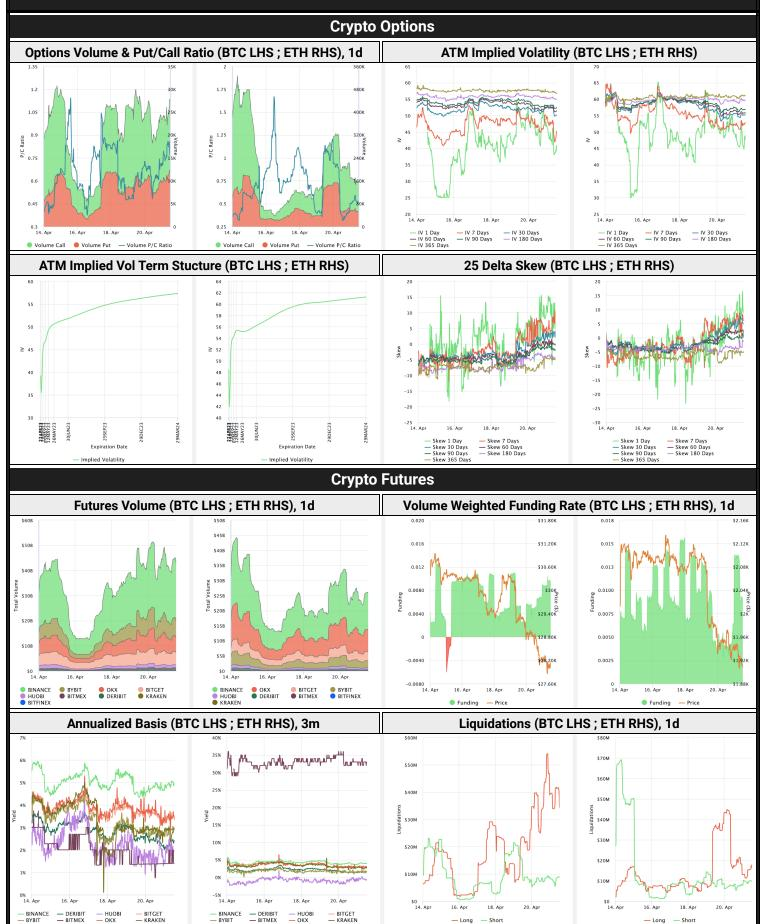
Former Ethereum miner CoreWeave raises \$221M in Series B - Cointelegraph

TransUnion to begin providing identity-protected credit scoring for DeFi lending - Cointelegraph

Industry leaders and policymakers react to passage of MiCA in EU - Cointelegraph

Brazilian authorities investigate Binance for guiding clients past stop order: Report - Cointelegraph







About GSR

GSR is a global leader in digital asset trading, market making, OTC derivatives, and investments. We operate in a culture of excellence and leverage our first-rate reputation, deep relationships and proprietary trading technology to move swiftly and capitalize on market opportunities.

GSR's experienced team brings together decades of institutional trading expertise, while our industry-leading proprietary technology stack anchors everything we do.

Our main service areas are: market making; proprietary and algorithmic trading; client execution; structured products; risk management solutions; and portfolio investments.

For more information or if we can help with anything, please see gsr.io or contact us at gsr@gsr.io.

Follow GSR for more content: <u>Twitter Telegram LinkedIn</u>

Authors

Matt Kunke, Research Analyst <u>Twitter</u> <u>Telegram Linkedin</u>
Brian Rudick, Senior Strategist <u>Twitter</u> <u>Telegram LinkedIn</u>

Required Disclosures

This material is provided by GSR (the "Firm") solely for informational purposes, is intended only for sophisticated, institutional investors and does not constitute an offer or commitment, a solicitation of an offer or commitment, or any advice or recommendation, to enter into or conclude any transaction (whether on the terms shown or otherwise), or to provide investment services in any state or country where such an offer or solicitation or provision would be illegal. The Firm is not and does not act as an advisor or fiduciary in providing this material.

This material is not a research report, and not subject to any of the independence and disclosure standards applicable to research reports prepared pursuant to FINRA or CFTC research rules. This material is not independent of the Firm's proprietary interests, which may conflict with the interests of any counterparty of the Firm. The Firm trades instruments discussed in this material for its own account, may trade contrary to the views expressed in this material, and may have positions in other related instruments.

Information contained herein is based on sources considered to be reliable, but is not guaranteed to be accurate or complete. Any opinions or estimates expressed herein reflect a judgment made by the author(s) as of the date of publication, and are subject to change without notice. Trading and investing in digital assets involves significant risks including price volatility and illiquidity and may not be suitable for all investors. The Firm is not liable whatsoever for any direct or consequential loss arising from the use of this material. Copyright of this material belongs to GSR. Neither this material nor any copy thereof may be taken, reproduced or redistributed, directly or indirectly, without prior written permission of GSR.

Sources

*All options data is based on Deribit and Options-based graphs are from Laevitas based on Deribit data. Market returns are based on price returns for the following ETFs: VOO, QQQ, EWU, EWG, EWJ, and EWH.

CoinGecko Santiment DefiLlama CoinMarketCap Laevitas

Investing.com Google Finance TradingView Deribit WoldCoinIndex.com