

Crypto Leaderboard										
Rank	Name	Ticker	Price	24h	7d	30d	24h Vol \$m	MC \$m	1-Year Chart	
1	Bitcoin	BTC	\$27,013	0%	-1%	-3%	7,576	523,521	2	
2	Ethereum	ETH	\$1,823	1%	0%	-3%	4,719	220,088	Man -	
3	Tether	USDT	\$1.00	0%	0%	0%	10,599	83,472		
4	BNB	BNB	\$310	0%	-2%	-7%	380	49,075	\\\\\\\\\\\\\\\\\\\\\\\\\\\\\\\\\\\\\\	
5	USD Coin	USDC	\$1.00	0%	0%	0%	2,998	29,639	A	
6	XRP	XRP	\$0.46	-1%	9%	-2%	969	24,146	~~~~	
7	Cardano	ADA	\$0.37	2%	0%	-7%	192	12,998	~~~~~	
8	Lido stETH	STETH	\$1,823	1%	0%	-3%	15	11,888	Man de la company de la compan	
9	Dogecoin	DOGE	\$0.07	0%	1%	-9%	304	10,274	~~~~~	
10	Polygon	MATIC	\$0.87	0%	0%	-15%	175	8,101	~~~~	

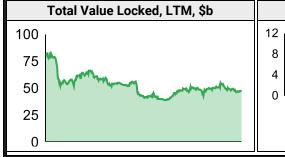
## **Top & Bottom Performers - Top 100 Tokens**

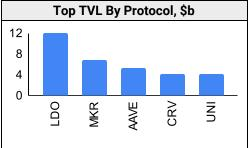
24h		7 Days		30 Days		90 Days		365 Days	
TRX	4%	RNDR	35%	Pepe	451%	INJ	73%	OKB	266%
NEO	4%	SNX	16%	KAVA	41%	XRD	48%	CFX	226%
KAVA	3%	TRX	10%	BGB	39%	RNDR	46%	INJ	201%
CFX	3%	KAVA	9%	RNDR	38%	CSPR	21%	RNDR	176%
STX	-4%	SOL	-7%	XRD	-26%	KLAY	-43%	AXS	-68%
CSPR	-5%	ARB	-7%	IMX	-26%	FIL	-46%	CRO	-68%
Sui	-5%	TON	-8%	GALA	-27%	LUNC	-47%	FLOW	-74%
Pepe	-8%	Sui	-12%	OP	-29%	HT	-49%	NEAR	-74%

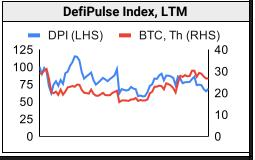
## **Category Performance**

	category i careamanae										
Category	7d	30d	90d	180d	365d	Ecosystem	7d	30d	90d	180d	365d
Currency	1%	-5%	-11%	6%	-19%	Tron	10%	6%	-7%	27%	-25%
Other DeFi	0%	-7%	-10%	64%	16%	Cosmos	2%	-9%	-21%	46%	-12%
Lending	1%	-8%	-25%	-14%	-56%	Avalanche	0%	-12%	-24%	11%	-35%
CEXs	-2%	-12%	-17%	9%	-7%	Polygon	-1%	-13%	-23%	22%	-19%
Smart Contract	-1%	-13%	-25%	15%	-43%	Gnosis Chain	-2%	-13%	-26%	20%	-37%
IoT/Data/Comp.	-1%	-14%	-33%	-5%	-46%	Solana	4%	-15%	-31%	23%	-57%
Privacy	0%	-16%	-34%	-11%	-50%	BSC	0%	-15%	-17%	22%	-14%
Gaming/Entertai	0%	-17%	-32%	-3%	-55%	Polkadot	-1%	-17%	-33%	5%	-34%
Meme	-5%	-18%	-30%	56%	22%	70%			1-Year E	TC Domin	ance
DEX	0%	-20%	-29%	3%	-47%	50%					
Scaling	0%	-24%	-37%	25%	-27%	30%					

## DeFi



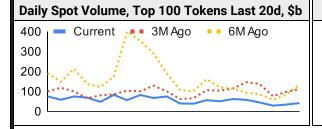






#### **Trading Volume**

Aggregate Volumes by Product, \$b					Top Derivatives Exchanges, \$m and bps				Top Spot Exchanges, \$m			
Product	1d	7d	30d	0/I	Exchange	1d Vol	O/I	Mkr	Tkr	Exchange	Score	1d Vol
Spot	11	87	492	n/a	Binance	25,039	9,851	2.0	4.0	Binance	9.9	4,963
Perpetuals	39	305	1,550	16	окх	7,773	28,527	2.0	5.0	Coinbase	8.5	553
Futures	0	2	8	0	Bybit	5,018	4,443	1.0	6.0	Kraken	8.2	310
Options*	1	5	24	n/a	KuCoin	1,136	1,805	2.0	6.0	KuCoin	7.4	312



Top Volun	ne, 1d, \$m	Top Volume	, %20d Avg
USDT	16,340	NEO	247%
BTC	10,079	RNDR	233%
ETH	4,084	TRX	221%
USDC	2,246	CFX	151%
BUSD	1,694	USDD	143%

Low Volume,	%20d Avg
BIT	5%
Pepe	31%
FLR	32%
XDC	34%
STX	34%

#### **Traditional Finance**

Global Equity Markets*											
	US US Grwth UK Germany Japan HK										
1D 7D 90D 365D	0%	0%	1%	1%	0%	1%					
7D	1%	3%	-1%	1%	1%	-3%					
90D	5%	14%	2%	6%	8%	-4%					
365D	5%	15%	2%	10%	6%	-9%					

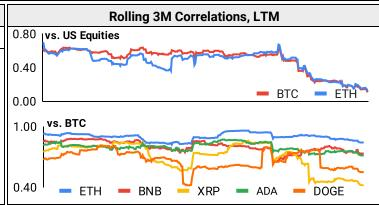


10-Year Treasury Yields											
	US Brazil UK Germany Japan HK										
Last	3.69%	11.91%	4.07%	2.45%	0.38%	3.41%					
1d Chg											

Commodities & FX									
	WTI	Gas	Gold	USD/EUR	USD/JPY				
Last	71.7	2.59	1,977	0.92	138.4				
1d % Chg	0.0%	-4.3%	-0.2%	0.0%	0.3%				

### Correlations

	Intra-Crypto Correlations, LTM											
	втс	BTC ETH BNB XRP ADA DOGE										
втс												
ETH	0.88											
BNB	0.79	0.80										
XRP	0.67	0.69	0.62									
ADA	0.78	0.79	0.73	0.70								
DOGE	0.62	0.65	0.59	0.53	0.64							



### **Crypto News**

Hong Kong's HashKey targets \$1 billion valuation in raise: Bloomberg - The Block

Sam Altman's Worldcoin rolls out fresh measures to combat black market - The Block

Pepe invades Bitcoin 2023 in Miami with massive Picasso-inspired mural - The Block

Bitcoin NFT marketplace using RGB protocol launches, CEO calls BRC-20 tokens a dumb 'experiment' - The Block

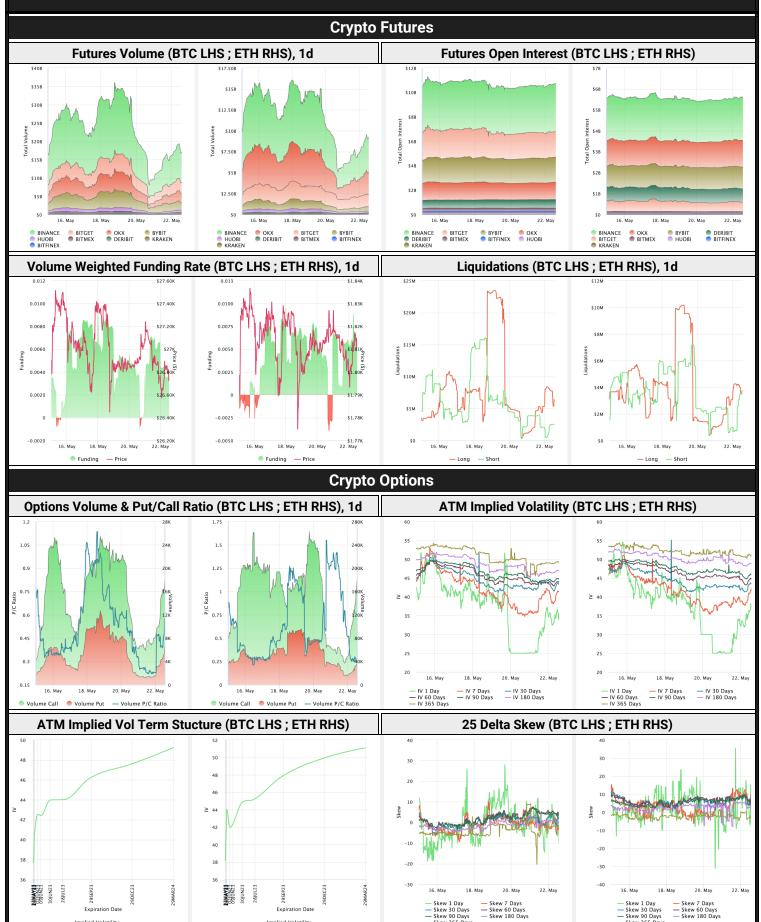
Huobi Global ordered to halt operations in Malaysia - Cointelegraph

Gemini considers forbearance after DCG defaults on a \$630M payment - Cointelegraph

Vitalik Buterin warns against overloading Ethereum consensus layer - Cointelegraph

Is MetaMask withholding customers' crypto for taxes? No, it's not - Cointelegraph







#### **About GSR**

GSR is a global leader in digital asset trading, market making, OTC derivatives, and investments. We operate in a culture of excellence and leverage our first-rate reputation, deep relationships and proprietary trading technology to move swiftly and capitalize on market opportunities.

GSR's experienced team brings together decades of institutional trading expertise, while our industry-leading proprietary technology stack anchors everything we do.

Our main service areas are: market making; proprietary and algorithmic trading; client execution; structured products; risk management solutions; and portfolio investments.

For more information or if we can help with anything, please see gsr.io or contact us at gsr@gsr.io.

Follow GSR for more content: <u>Twitter Telegram LinkedIn</u>

#### **Authors**

Matt Kunke, Research Analyst <u>Twitter</u> <u>Telegram Linkedin</u>
Brian Rudick, Senior Strategist <u>Twitter</u> <u>Telegram LinkedIn</u>

### **Required Disclosures**

This material is provided by GSR (the "Firm") solely for informational purposes, is intended only for sophisticated, institutional investors and does not constitute an offer or commitment, a solicitation of an offer or commitment, or any advice or recommendation, to enter into or conclude any transaction (whether on the terms shown or otherwise), or to provide investment services in any state or country where such an offer or solicitation or provision would be illegal. The Firm is not and does not act as an advisor or fiduciary in providing this material.

This material is not a research report, and not subject to any of the independence and disclosure standards applicable to research reports prepared pursuant to FINRA or CFTC research rules. This material is not independent of the Firm's proprietary interests, which may conflict with the interests of any counterparty of the Firm. The Firm trades instruments discussed in this material for its own account, may trade contrary to the views expressed in this material, and may have positions in other related instruments.

Information contained herein is based on sources considered to be reliable, but is not guaranteed to be accurate or complete. Any opinions or estimates expressed herein reflect a judgment made by the author(s) as of the date of publication, and are subject to change without notice. Trading and investing in digital assets involves significant risks including price volatility and illiquidity and may not be suitable for all investors. The Firm is not liable whatsoever for any direct or consequential loss arising from the use of this material. Copyright of this material belongs to GSR. Neither this material nor any copy thereof may be taken, reproduced or redistributed, directly or indirectly, without prior written permission of GSR.

#### **Sources**

\*All options data is based on Deribit and Options-based graphs are from Laevitas based on Deribit data. Market returns are based on price returns for the following ETFs: VOO, QQQ, EWU, EWG, EWJ, and EWH.

CoinGecko Santiment DefiLlama CoinMarketCap Laevitas

Investing.com Google Finance TradingView Deribit WoldCoinIndex.com