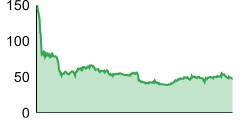
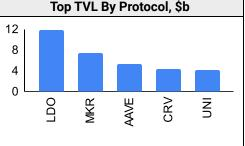
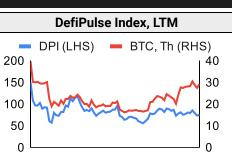


V,

※GSK May 3, 2023														
Crypto Leaderboard														
Rank	Name	1	Ficker	Price		24h	7d	30d	24h \	/ol \$m	М	C \$m	1-Yea	ar Chart
1	Bitcoin		BTC	\$28,37	9	1%	0%	2%	13,	313	549,687		h	~~~~
2	Ethereum		ETH	\$1,855	5	1%	-1%	2%	7,5	256	223,358			~~~~~
3	Tether	I	USDT	\$1.00		0%	0%	0%	24,	114	82	2,133	3 ~~~~~~	
4	BNB		BNB	\$322		-1%	-5%	4%	7	32	50,833		3 hrm	
5	USD Coin	ι	USDC	\$1.00		0%	0%	0%	5,2	239	30,186		5 Manual	
6	XRP		XRP	\$0.45		-2%	-4%	-9%	9	94	23,401		4	\sim
7	Cardano		ADA	\$0.38		-2%	-4%	-2%	2	35	13,349		hm	~~~~
8	Lido stET	H S	STETH	\$1,854	ļ	1%	-1%	3%	1	1	11,607		/ ~~~~~	
9	Dogecoin	[DOGE	\$0.08		-1%	-3%	-19%	2	86	10,780) handhan	
10	Polygon	Ν	JITAN	\$0.98		2%	-3%	-11%	2	80	9,031		$\label{eq:label}$	\sim
Top & Bottom Performers - Top 100 Tokens														
	24h			7 Days	30 Days				90 Days			365 Days		
S	ТХ	12%	CS	SPR	10%	XI	RD	109%	KAS	6	342%	6	OKB	147%
R	RPL 7%		R	PL	7%	RN	IDR	64%	CFX	(296%		CFX	124%
SNX 3%		3%	L	EO	6%	CS	PR	48%	STX	ζ.	176%	, b	INJ	70%
KAS 3%		3%	Т	RX	5%	١١	۱J	28%	INJ		107%	, b	RPL	63%
IN	IMX -4%		V	ET	-10%	DC)GE	-19%	CAK	E	-39%		CRO	-76%
N	NEO -5%		LDO		-11%	L	00	-20%	LUN	С	-39%		FLOW	-82%
XI	XRD -7%		Z	ZIL -12%		KA	٩S	-30%	HT		-43%		NEAR	-85%
S	SUI -40%		X	RD	-15%	CA	KE	-31%	APT	-	-45%		LUNC	-100%
						Categ	jory Pe	rformance						
Cate	gory	7d	30d	90d	180d	36	5d	Ecosyster	n	7d	30d	90d	180d	365d
CEXs		-4%	3%	-7%	-15%	-2	7%	Avalanch	e -	3%	-3%	-7%	-16%	-52%
Lending	l	-3%	1%	-20%	-39%	-6	9%	Cosmos	-	6%	-4%	-13%	10%	-46%
Other D		-2%	-1%	6%	18%		8%	Tron		1%	-4%	-3%	-7%	-39%
loT/Dat	a/Comp.	-4%	-7%	-14%	-25%	-6	2%	BSC	-	4%	-6%	2%	1%	-42%
	Contract	-3%	-7%	-12%	-16%		8%	Polygon		4%	-6%	-5%	-7%	-45%
Scaling		-4%	-8%	-14%	-1%		9%	Gnosis Cha		4%	-9%	-6%	-11%	-59%
-	/Entertai	-5%	-8%	-24%	-28%		8%	Polkadot			-9%	-11%	-15%	-55%
Currenc	y	-2%	-8%	-6%	-5%		1%	Solana	-	5%	-10%	-14%	-32%	-73%
Privacy		-5%	-11%	-23%	-24%			70%				1-Year	BTC Dom	inance
Meme		-6%	-15%	4%	35%			50%						
DEX -6% -16% -14% -20% -62% 30%														
							Del	Fi						
Total Value Locked, LTM, \$b Top TVL By Protocol, \$b DefiPulse Index, LTM														
150 12 DPI (LHS) BTC, Th (RHS) 200 J J 40														







鬱GSR

May 3, 2023

Trading Volume														
	Aggrega	1	-	oduct, \$b		Top Derivatives Exchanges, \$m and bps				Top Spot Exchanges, \$m				
Product	t	1d	7d	30d	0/I	Exchange	1d Vol	0/I	Mkr	Tkr	Exchange		1	
Spot		17	132	622	n/a	Binance	38,788	37,317	2.0	4.0	Binance	9.9	8,593	
Perpetu		53	376	1,710	16	Bybit	9,271	4,459	1.0		Coinbase	8.5	945	
Futures		0	2	7	0	OKX	11,303				Kraken	8.2	519	
Options* 1 6 26 n/a					KuCoin	2,082				KuCoin	7.5	572		
Daily Volume (Last 20d) - Top 100 Tokens, \$b						•	me, 1d, \$m	-		%20d Avç	· · ·			
250 — Current • • 3M Ago • • 6M Ago 200						USDT	26,111	STX		1105%		BIT 2407%		
200 150						BTC		16,990 WBT 1374%			OK		2228%	
100						ETH	7,293				ZIL		13846%	
50				USDC	-	3,027 VET 5228%					0%			
0 BUSD 2,542 GUSD 105% XRD 46%										46%				
Traditional Finance														
		1		Markets*			SPX vs. BTC, LTM							
	US	US Grwth	UK	Germany	Japan	НК	40,000						8,000	
1D	-1%	-1%	-1%	-1%	-1%	-2%	30,000	1 m	2			mon	√ 6,000	
7D	2%	2%	0%	0%	0%	0%	20,000							
90D 265D	-1%	2%	3%	1%	-1% 2%	-7%	10,000	- 3	SPX (RI	HS) 🗕	BTC (LHS)	0	
										0				
	US	10-Ye Brazil	uK	Germany		НК	Commodities & FX WTI Gas Gold USD/EUR USD/JPY							
Last	3.40%	12.35%	3.70%	2.24%	Japan 0.42%	3.09%	Last	69.5	2.18				135.4	
1d Chg	-0.04	0.00	0.03	-0.01	-0.01	-0.05	1d % Chg	-3.1%	-1.69	-			-0.8%	
							lations							
				1		00110								
	1	1 1		elations, L		DOCE	Rolling 3M Correlations, LTM 0.80 ys. US Equities							
	BTC	ETH	BNB	XRP	ADA	DOGE								
BTC							0.40		,			~		
ETH	0.88						0.00				-	втс	ETH	
BNB	0.80	0.81						•						
XRP	0.69	0.72	0.68				1.00 vs. BTC							
ADA	0.79	0.80	0.76	0.74					-1					
DOGE				0.58	0.66		0.40		BNB	– V	ADA			
DOGE	0.64	0.68	0.63	0.58	0.00			ETH -	BINB		- ADA		OGE	
							o News							
							adoption - The		unch T	The Diesk				
							<u>l of Ethereum m</u> JET marketplace							
Magic Eden to refocus on Solana after upstart Tensor briefly takes its NFT marketplace crown - The Block Bitcoin BRC-20 token standard becomes a new destination for meme tokens - Cointelegraph														
Bhutan's DHI and Bitdeer to raise \$500M to develop sustainable mining operations - Cointelegraph														
White House advisers renew push for 30% digital mining energy tax - Cointelegraph														
Coinbase stock will be 'weighed down' until US rules are clear: Citi - Cointelegraph														
Sports Illustrated launches Polygon-based NFT ticketing platform - Cointelegraph														



May 3, 2023





May 3, 2023

About GSR

GSR is a global leader in digital asset trading, market making, OTC derivatives, and investments. We operate in a culture of excellence and leverage our first-rate reputation, deep relationships and proprietary trading technology to move swiftly and capitalize on market opportunities.

GSR's experienced team brings together decades of institutional trading expertise, while our industry-leading proprietary technology stack anchors everything we do.

Our main service areas are: market making; proprietary and algorithmic trading; client execution; structured products; risk management solutions; and portfolio investments.

For more information or if we can help with anything, please see gsr.io or contact us at gsr@gsr.io.

Follow GSR for more content:	<u>Twitter Telegram LinkedIn</u>								
Authors									
Matt Kunke, Research Analyst Brian Rudick, Senior Strategist	<u>Twitter Telegram Linkedin</u> <u>Twitter Telegram LinkedIn</u>								

Required Disclosures

This material is provided by GSR (the "Firm") solely for informational purposes, is intended only for sophisticated, institutional investors and does not constitute an offer or commitment, a solicitation of an offer or commitment, or any advice or recommendation, to enter into or conclude any transaction (whether on the terms shown or otherwise), or to provide investment services in any state or country where such an offer or solicitation or provision would be illegal. The Firm is not and does not act as an advisor or fiduciary in providing this material.

This material is not a research report, and not subject to any of the independence and disclosure standards applicable to research reports prepared pursuant to FINRA or CFTC research rules. This material is not independent of the Firm's proprietary interests, which may conflict with the interests of any counterparty of the Firm. The Firm trades instruments discussed in this material for its own account, may trade contrary to the views expressed in this material, and may have positions in other related instruments.

Information contained herein is based on sources considered to be reliable, but is not guaranteed to be accurate or complete. Any opinions or estimates expressed herein reflect a judgment made by the author(s) as of the date of publication, and are subject to change without notice. Trading and investing in digital assets involves significant risks including price volatility and illiquidity and may not be suitable for all investors. The Firm is not liable whatsoever for any direct or consequential loss arising from the use of this material. Copyright of this material belongs to GSR. Neither this material nor any copy thereof may be taken, reproduced or redistributed, directly or indirectly, without prior written permission of GSR.

Sources

*All options data is based on Deribit and Options-based graphs are from Laevitas based on Deribit data. Market returns are based on price returns for the following ETFs: VOO, QQQ, EWU, EWG, EWJ, and EWH.

CoinGecko	Santiment	DefiLlama	CoinMarketCap	Laevitas
Investing.com	Google Finance	TradingView	Deribit	WoldCoinIndex.com