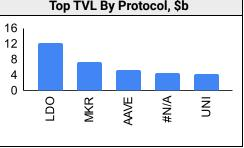
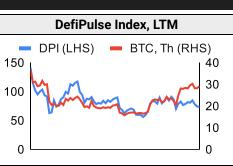


Man 2022

添GSK May 4, 2023														
Crypto Leaderboard														
Rank	Name	٦	Ticker	Price	2	24h 7	′d	30d	24h V	/ol \$m	M	C \$m	1-Yea	r Chart
1	Bitcoin		BTC	\$28,81	4	2% 2	2%	2%	21,	845	556,897		1 mm	
2	Ethereum		ETH	\$1,889	9	2% 1	%	1%	10,	209	227	7,078	8 2000	
3	Tether	I	USDT	\$1.00)	0% 0	1%	0%	22,	884	82	2,015	~~~~^~	
4	BNB		BNB	\$325		1% -2	2%	5%	6	83	51	,319	9 \/~~~~	
5	USD Coin	ι	USDC	\$1.00)	0% 0	1%	0%	6,6	567	30	,070) Manny	
6	XRP		XRP	\$0.46		1% -1	%	-9%	9	74	23	3,721	1 mi	
7	Cardano		ADA	\$0.39)	2% -3	3%	0%	2	65	13,642			
8	Lido stET	H S	STETH	\$1,886	5	2% 1	%	2%	1	7	11,826		m	
9	Dogecoin	I	DOGE	\$0.08	;	0% -1	8	-18%	3	63 10,884		,884	mohn	
10	Polygon	Ν	MATIC	\$0.99		0% 0	1%	-13%	3	320 9,116		,116	~~~~~~~~~~~~~~~~~~~~~~~~~~~~~~~~~~~~~~~	
Top & Bottom Performers - Top 100 Tokens														
24h 7 Days			7 Days		30 Days			90 Days				365 Days		
Р	EPE	63%	PE	PE	614%	XRD	9	0%	KAS	;	406%		OKB	145%
W	/00	12%	IC	P	12%	RNDR	6	9%	CFX		368%		CFX	136%
k	KAS 12%		R	PL	10%	CSPR	4	40%			156%		INJ	77%
RI	RNDR 8%		CS	PR	9%	INJ	37%		INJ		100%		RPL	60%
S	STX -1%		KAS - <mark>8</mark> %		-8%	KAS	-19%		CAK	E	-42%		CRO	-77%
Т	TON -1%		HT		-8%	ALGO	-1	-19%			-43%		FLOW	-83%
×	XRD -3%		11	1J	-10%	LDO	-2	25%	HT		-43%		NEAR	-86%
L	.EO	-6%	XI	RD	-19%	CAKE	-3	30%	LUN	С	-48%		LUNC	-100%
						Category I	Perfor	mance						
Cat	egory	7d	30d	90d	180d	365d	E	cosysten	n 7	7d :	30d	90d	180d	365d
CEXs		-3%	3%	-8%	-16%	-29%		Tron	()%	-4%	-4%	-7%	-47%
Lendin	•	-6%	-1%	-22%	-38%	-71%		Cosmos			-4%	-15%	12%	-48%
Other D		-3%	-2%	5%	21%	-30%	A	valanche	: -:	3%	-4%	-8%	-14%	-56%
	Contract	-3%	-7%	-13%	-14%	-61%		BSC			-4%	0%	3%	-44%
	ta/Comp.	-4%	-7%	-15%	-25%	-65%		Polygon			-5%	-6%	-5%	-47%
	g/Entertai	-4%	-8%	-24%	-28%	-70%		Gnosis Chair			10%	-6%	-8%	-61%
Curren	•	-3%	-9%	-6%	-4%	-44%		Polkadot			10%	-14%	-14%	-58%
Privacy		-4%	-11%	-22%	-22%	-63%		Solana	-	5% -	11%	-17%	-33%	-75%
Scaling)	-4%	-11%	-18%	1%	-54%	70%					1-Year	BTC Domi	nance
Meme		-6%	-14%	-2%	36%	-9%	50%							
DEX -6% -17% -16% -18% -65% 30%														
						D)eFi							
	Total Value	Locke	d, LTM, \$	b		Top TVL B	y Proto	col, \$b			De	fiPulse	e Index, LT	М
150					16					_	DPI (L	_HS)	— ВТС, 1	ĥ (RHS)







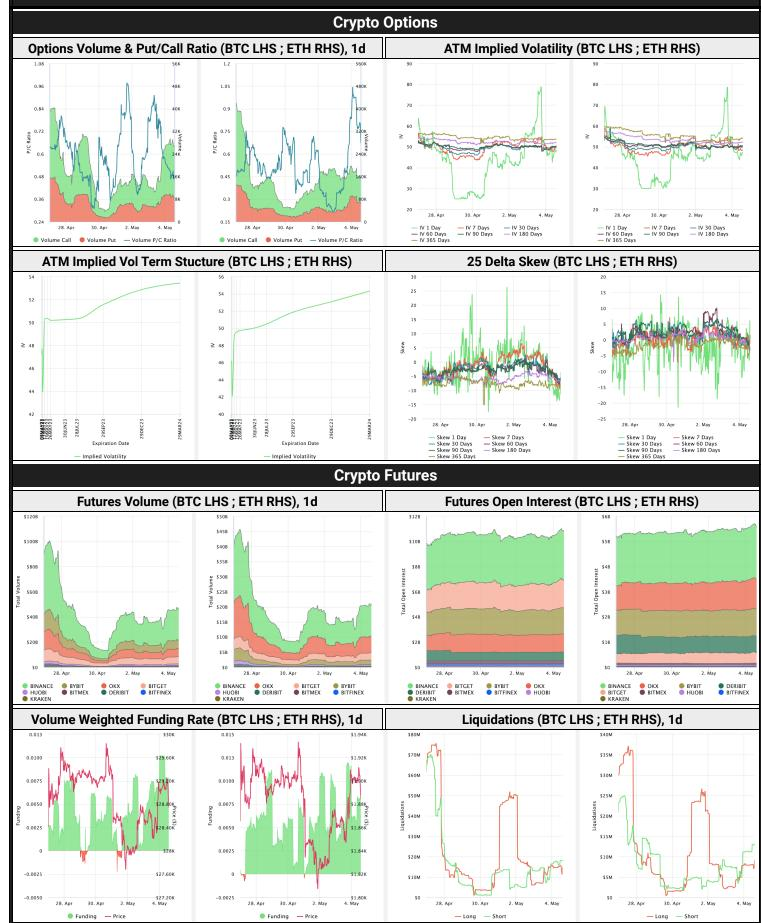
鬱GSR

May 4, 2023

Trading Volume														
	Aggrega	te Volume	es by Pr	oduct, \$b		Top Derivatives Exchanges, \$m and bps				Top Spot Exchanges, \$m				
Produc	t	1d	7d	30d	0/I	Exchange	1d Vol	0/I	Mkr	Tkr	Exchange	Score	1d Vol	
Spot		19	132	632	n/a	Binance	49,112	38,077	2.0	4.0	Binance	9.9	9,607	
Perpetu		66	373	1,740	16	Bybit	10,839	4,634	1.0	6.0	Coinbase	8.4	1,159	
Futures	;	0	2	7	0	ОКХ	13,804	3,346	2.0	5.0	Kraken	8.1	606	
Options	\$*	1	5	27	n/a	KuCoin	2,412 1,793 2.0 6.0			6.0	KuCoin	7.5	660	
Daily Volume (Last 20d) - Top 100 Tokens, \$b					Top Volu	me, 1d, \$m	Top Volume, %20d Avg			Low Vo	ume, ʻ	%20d Avg		
250 — Current • • 3M Ago • • 6M Ago					USDT	29,104 WBT 1086%			OKB		3087%			
200						BTC	19,814 CRV 12926% CRO					5509%		
100					ETH	8,857 GUSD 85%				ARB		0%		
50		i ter				USDC	3,917 XAUT 17%				DOGE		10107%	
0						BUSD	2,517	ST)	X	2518%	TON		4376%	
Traditional Finance														
		Globa	l Equity	Markets*			SPX vs. BTC, LTM							
	US USGrwth UK Germany Japan				НК	40,000 8,000								
1D	-1%	-1%	0%	1%	1%	0%	30,000 🚧	η	•			معهم	6,000	
7D	-1%	-1%	-1%	0%	-1%	-1%	20,000 ~	in	- have			¥	4,000	
90D	-1%	4%	4%	3%	1%	-6%	10,000	- :	SPX (R	HS) 🗕	BTC (LHS)		2,000	
365D	365D -5% -4% 1% 9% 1% -6% 0 0													
		1 I		sury Yields			Commodities & FX							
	US	Brazil	UK	Germany	Japan			WTI	Ga		-		JSD/JPY	
Last	3.36%	12.18%	3.74%	2.24%	0.42%		Last	68.0	2.1				134.2	
1d Chg	-0.04	-0.02	0.04	-0.01	-0.01	-0.05	1d % Chg	-1.0%	-2.4	% 0.8	% 0.4%	٠ 	-0.4%	
						Corre	lations							
		Intra-Cryp	oto Corr	elations, L	TM		Rolling 3M Correlations, LTM							
	втс	ETH	BNB	XRP	ADA	DOGE	0.80 ys. US I	Equities	_					
втс							0.40	-				~		
ЕТН	0.88									,	- P	TC =	ETH	
BNB	0.80	0.81					0.00				D	10 -		
XRP	0.69	0.72	0.68				1.00 vs. BT	C		~		}		
		_		0.74					ton 1	- And	The			
ADA	0.79	0.80	0.77	0.74						-tr			h	
DOGE	0.64	0.67	0.63	0.57	0.67		0.40 –	ETH 🗕	BNB	- XRP	- ADA	— D	ÓGE	
						Crypt	o News							
Mysten I	Labs' Sui a	activates m	nainnet,	entering cor	mpetitive	Layer 1 spac	e - The Block							
Biden administration reiterates desire for 30% tax on Bitcoin miners' electricity usage - The Block														
							him for the cryp	to lender	<u>'s colla</u>	ose - The E	<u>Block</u>			
Ethereum's high gas fees see users flock to EVM-compatible chains - The Block														
Bhutan plans \$500 million crypto mining fund with Jihan Wu's Bitdeer - The Block CEX trading volumes decline in April after months of growth: Kaiko - Cointelegraph														
\$22M of Curve Finance algo stablecoin minted since mainnet launch - Cointelegraph														
Jury convicts former OpenSea manager in NFT-insider trading case - Cointelegraph														
	Jury convicts tormer OpenSea manager in NFT-insider trading case - Cointelegraph													



May 4, 2023





May 4, 2023

About GSR

GSR is a global leader in digital asset trading, market making, OTC derivatives, and investments. We operate in a culture of excellence and leverage our first-rate reputation, deep relationships and proprietary trading technology to move swiftly and capitalize on market opportunities.

GSR's experienced team brings together decades of institutional trading expertise, while our industry-leading proprietary technology stack anchors everything we do.

Our main service areas are: market making; proprietary and algorithmic trading; client execution; structured products; risk management solutions; and portfolio investments.

For more information or if we can help with anything, please see gsr.io or contact us at gsr@gsr.io.

Follow GSR for more content:	<u>Twitter</u> <u>Telegram</u> <u>LinkedIn</u>							
Authors								
Matt Kunke, Research Analyst Brian Rudick, Senior Strategist	<u>Twitter Telegram Linkedin</u> <u>Twitter Telegram LinkedIn</u>							

Required Disclosures

This material is provided by GSR (the "Firm") solely for informational purposes, is intended only for sophisticated, institutional investors and does not constitute an offer or commitment, a solicitation of an offer or commitment, or any advice or recommendation, to enter into or conclude any transaction (whether on the terms shown or otherwise), or to provide investment services in any state or country where such an offer or solicitation or provision would be illegal. The Firm is not and does not act as an advisor or fiduciary in providing this material.

This material is not a research report, and not subject to any of the independence and disclosure standards applicable to research reports prepared pursuant to FINRA or CFTC research rules. This material is not independent of the Firm's proprietary interests, which may conflict with the interests of any counterparty of the Firm. The Firm trades instruments discussed in this material for its own account, may trade contrary to the views expressed in this material, and may have positions in other related instruments.

Information contained herein is based on sources considered to be reliable, but is not guaranteed to be accurate or complete. Any opinions or estimates expressed herein reflect a judgment made by the author(s) as of the date of publication, and are subject to change without notice. Trading and investing in digital assets involves significant risks including price volatility and illiquidity and may not be suitable for all investors. The Firm is not liable whatsoever for any direct or consequential loss arising from the use of this material. Copyright of this material belongs to GSR. Neither this material nor any copy thereof may be taken, reproduced or redistributed, directly or indirectly, without prior written permission of GSR.

Sources

*All options data is based on Deribit and Options-based graphs are from Laevitas based on Deribit data. Market returns are based on price returns for the following ETFs: VOO, QQQ, EWU, EWG, EWJ, and EWH.

CoinGecko	Santiment	DefiLlama	CoinMarketCap	Laevitas
Investing.com	Google Finance	TradingView	Deribit	WoldCoinIndex.com