

	Crypto Leaderboard												
Rank	Name	Ticker	Price	24h	7d	30d	24h Vol \$m	MC \$m	1-Year Chart				
1	Bitcoin	ВТС	\$83,741	-4%	0%	0%	32,377	1,661,695	~~~~~~~~~~~~~~~~~~~~~~~~~~~~~~~~~~~~~~~				
2	Ethereum	ETH	\$1,873	-7%	-5%	-20%	19,110	225,991	~~~~				
3	Tether	USDT	\$1.00	0%	0%	0%	47,571	144,089	~~~~~~~~~~~~~~~~~~~~~~~~~~~~~~~~~~~~~~				
4	XRP Ledger	XRP	\$2.17	-7%	-9%	-1%	3,625	126,350					
5	BNB	BNB	\$623	-2%	-2%	2%	1,177	90,800	~~~~~				
6	Solana	SOL	\$130	-6%	1%	-4%	3,918	66,359	~~~~~~~~~~~~~~~~~~~~~~~~~~~~~~~~~~~~~~				
7	USD Coin	USDC	\$1.00	0%	0%	0%	11,435	60,296	many man				
8	Dogecoin	DOGE	\$0.18	-5%	8%	-11%	1,510	26,828	~~~~				
9	Cardano	ADA	\$0.70	-5%	-1%	8%	773	25,027	~~~~				
10	TRON	TRX	\$0.23	-1%	-1%	2%	562	22,054					

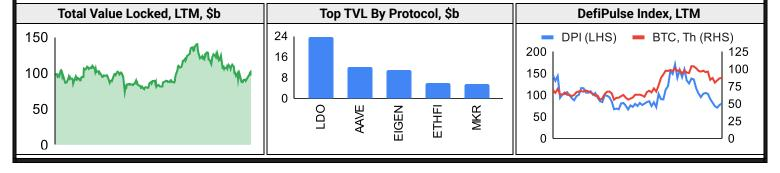
Top & Bottom Performers - Top 100 Tokens

24h		7 Days		30 1	30 Days		ays	365 Days	
CRO	5%	CRO	32%	CRO	41%	PI	83%	OM	763%
DEXE	2%	MKR	16%	BGB	19%	ОМ	69%	BGB	360%
TKX	2%	SUI	12%	TON	11%	DEXE	41%	XRP	247%
EOS	1%	ENA	10%	WBT	10%	GT	35%	WBT	244%
POL	-11%	XRP	-9%	TAO	-31%	FET	-62%	POL	-79%
IMX	-11%	UNI	-10%	JUP	-31%	THETA	-63%	IMX	-80%
S	-11%	KAS	-10%	LDO	-32%	BONK	-63%	STX	-81%
BONK	-12%	LBTC	-20%	LBTC	-45%	LBTC	-75%	FET	-84%

Category Performance

Category	7d	30d	90d	180d	365d	Ecosystem	7d	30d	90d	180d	365d	
CEXs	2%	4%	-18%	27%	4%	Tron	-1%	-1%	-21%	10%	24%	
Privacy	6%	-3%	-33%	5%	-28%	Cosmos	-1%	-11%	-48%	-39%	-69%	
Currency	-5%	-8%	-25%	47%	17%	Ethereum	-1%	-12%	-49%	-14%	-50%	
IoT/Data/Comp.	2%	-9%	-50%	-35%	-65%	Polygon	-3%	-14%	-50%	-34%	-64%	
DEX	-1%	-10%	-50%	-24%	-61%	Avalanche	-2%	-14%	-44%	-23%	-51%	
Smart Contract	-2%	-11%	-43%	-15%	-48%	BSC	-6%	-16%	-46%	-42%	-62%	
Meme	3%	-13%	-48%	-18%	-50%	Polkadot	-3%	-20%	-55%	-38%	-67%	
Lending	-3%	-13%	-32%	-18%	-38%	Solana	0%	-20%	-49%	-35%	-65%	
Other DeFi	0%	-13%	-12%	20%	-30%	80%			1-Year E	BTC Domin	ance	
Gaming/Entertai	0%	-14%	-54%	-36%	-72%	65%		_				
Scaling	-14%	-27%	-58%	-44%	-76%	50%				-		

DeFi





<u> </u>	<u> </u>		N	<i>A</i> arch	28, 20	25					
Trading Volume											
e Volum	es by Pro	duct, \$b	,	Top Der	ivatives Exch	anges, \$	m and b	ps	Top Spot	Exchan	ges, \$m
1d	7d	30d	O/I	Exchange	1d Vol	O/I	Mkr	Tkr	Exchange	Mkts	1d Vol
38	202.46	1460	n/a	Binance	60,904	20,703	2.0	4.0	Binance	1,880	18,852
175	852	7,030	1,290	Bybit	24,836	13,038	2.0	5.5	Bybit	1,211	3,564
0	1	8	1	OKX	27,205	6,674	2.0	5.0	Coinbase	435	2,839
0	0	2	n/a	Bitget	22,836	13,567	2.0	6.0	Upbit	457	2,378
ne, Top 1	100 Toke	ns Last :	20d, \$b	Top Volu	me, 1d, \$m	Top Vo	lume, %	20d Avç	Low Vo	lume, %	20d Avg
t == 3N	√l Ago ,	- 6M Ag	JO	USDT	68,059	SUST	ĴΕ	263%	RSET	Н	6%
**,		•		BTC	31,233	MN	Τ	212%	WBT	- J	48%
	••	A	(* c = 4 + 4 + 1	ETH	17,710	CRC)	196%	STET	Н	52%
-	-	-		USDC	10,988	10T	1	175%	ОМ		52%
				FDUSD	6,275	WEET	ſΗ	151%	GT		58%
				Tradition	al Finance						
Glob	al Equity	Markets	3				SPY	/s. BTC,	LTM		
	1d 38 175 0 0 me, Top 1	1d 7d 38 202.46 175 852 0 1 0 0 me, Top 100 Token 3M Ago	1d 7d 30d 38 202.46 1460 175 852 7,030 0 1 8 0 0 2 me, Top 100 Tokens Last 2 t = 3M Ago 6M Ag	e Volumes by Product, \$b 1d 7d 30d O/I 38 202.46 1460 n/a 175 852 7,030 1,290 0 1 8 1 0 0 2 n/a me, Top 100 Tokens Last 20d, \$b	Trading e Volumes by Product, \$b	Trading Volume e Volumes by Product, \$b 1d 7d 30d 0/I Exchange 1d Vol 38 202.46 1460 n/a Binance 60,904 175 852 7,030 1,290 Bybit 24,836 0 1 8 1 OKX 27,205 0 0 2 n/a Bitget 22,836 me, Top 100 Tokens Last 20d, \$b Top Volume, 1d, \$m USDT 68,059 BTC 31,233 ETH 17,710 USDC 10,988 FDUSD 6,275 Traditional Finance	Top Derivatives Exchanges, \$r 1d	Trading Volume e Volumes by Product, \$b 1d	Trading Volume Top Derivatives Exchanges, \$\sim \text{and bps} \	Trading Volume Top Derivatives Exchanges, \$\frac{1}{3}\$ and \$\frac{1}{3}\$ by Top Derivatives Exchanges, \$\frac{1}{3}\$ and \$\frac{1}{3}\$ by Exchange Top Derivatives Exchanges, \$\frac{1}{3}\$ and \$\frac{1}{3}\$ by Exchange Top Of Spot	Trading Volume Top Derivatives Exchanges, \$\sim \text{ and bps} Top Spot Exchanges Mkts

		Globa	al Equity	Markets			SPY vs. BTC, LTM						
	US	US Grwth	UK	Germany	Japan	HK	125,000					650	
1D	-1%	-1%	1%	0%	0%	1%	100,000			Married	PANAMAN COMMENTAL PANAMAN PANA	600	
7D	0%	0%	-3%	-2%	-1%	-1%	75,000 50,000		~~~	~~~		550 500	
90D	-5%	-8%	-4%	17%	4%	6%	25,000		SPY(F	RHS) =	BTC (LHS	1.1.1	
365D	8%	8%	10%	18%	-1%	14%	0 _			,		400	
		10-Ye	ar Treas	ury Yields	;				Commod	lities & F	X		
	US	Brazil	UK	Germany	Japan	НК		WTI	Gas	Gold	USD/EUR	USD/JPY	
Last	4.26%	14.95%	4.76%	2.73%	1.53%	3.49%	Last	69.2	4.04	0	0.92	150.1	

	US	Brazil	UK	Germany	Japan	HK		WTI	Gas	Gold	USD/EUR	USD/JPY
Last	4.26%	14.95%	4.76%	2.73%	1.53%	3.49%	Last	69.2	4.04	0	0.92	150.1
1d Chg	-0.11	-0.06	-0.02	0.00	-0.02	-0.06	1d % Chg	-1.0%	2.9%	63.0%	-0.2%	-0.6%
	Volatility											
		Ann	ualized \	Volatility				Rolling	3M Annual	lized Vola	atility, LTM	

		Ann	ualized \	/olatility			Rolling 3M Annualized Volatility, LTM
	втс	ETH	XRP	BNB	SOL	DOGE	80% - SPX - BTC - ETH
30D	68%	96%	161%	59%	142%	118%	
90D	52%	77%	121%	54%	112%	102%	40%
180D	51%	73%	122%	54%	95%	112%	
365D	51%	69%	97%	54%	89%	99%	0%

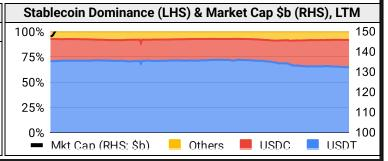
Correlations

	I	ntra-Cry	pto Corre	elations, l	LTM		Rolling 3M Correlations, LTM					
	втс	ETH	XRP	BNB	SOL	DOGE	0.80 vs. US Equities					
втс							0.40 BTC ETH					
ETH	0.81											
XRP	0.52	0.51					0.00 L					
BNB	0.66	0.67	0.38				1.00 vs. BIC					
SOL	0.76	0.71	0.53	0.59								
DOGE	0.81	0.73	0.54	0.61	0.69		0.20 - ETH - XRP - BNB - SOL - DOGE					



Stablecoins





Transactions (m/day), Rolling 90-Day Average, LTM

Ethereum Mainnet & Layer 2s

Mainnet & Lay	er 2 Tra	nsactions	(m/day) and L2 TVL (\$m)
Network	1d	30d Avg	TVL	Tech Type
Base	7.1	227.9		Optimistic Rollup
Taiko Alethia	2.1	76.6		
Arbitrum One	2.1	64.4		Optimistic Rollup
World Chain	1.7	45.9		
Soneium	1.5	40.2		
Ethereum	1.3	36.2	=	mainnet
OP Mainnet	1.2	30.2		Optimistic Rollup
Abstract	0.6	22.1		
Starknet	0.3	14.9		ZK Rollup
Blast	0.8	14.4		Optimistic Rollup

Laye	Layer 2 Token Performance & Market Cap (\$b)												
	MNT	ARB	OP	MOVE	X								
24h Return	-3%	-9%	-9%	-2%	-11%								
Market Cap	\$ 2.75	\$ 1.60	\$ 1.33	\$ 1.27	\$ 1.01								

NFTs and DAOs

NFT Co	llection	Stats (\$;	Volume,	MC in \$r	n)	DAO Treasury Amount (\$m) and Composition					
Collection	Floor	% Listed	3M Ret.	3M Vol	Market Cap	DAO	Treasury	Stables	BTC/ETH	Own Tokens	Other
CryptoPunks	79,745	41%	-33%	65,762	798	Mantle	2,635	1%	2%	92%	5%
Bored Ape Yacht C	26,938	54%	-53%	51,249	269	Uniswap	2,296	0%	0%	100%	0%
Pudgy Penguins	18,524	56%	-76%	196,318	165	Optimism	1,619	0%	0%	100%	0%
Autoglyphs	225,217	33%	-48%	2,954	115	ENS	1,234	2%	5%	92%	1%
Mutant Ape Yacht	4,348	60%	-58%	25,951	85	Arbitrum	985	0%	1%	99%	0%
Chromie Squiggle l	7,995	28%	-47%	1,947	80	Ethereum	469	0%	98%	0%	2%
Mad Lads	6,798	64%	-43%	16,516	68	Golem	248	0%	85%	15%	0%
Milady Maker	6,277	53%	-55%	63,486	63	Sky	223	46%	0%	53%	0%
Fidenza by Tyler H	60,977	50%	-59%	1,289	61	Gnosis	220	11%	5%	48%	36%
Doodles	5,863	39%	-71%	71,725	59	AAVE	195	29%	5%	54%	12%

Crypto News

A Public Company Boasting Trump's Sons on Advisory Board Is Buying BlackRock Bitcoin ETFs - CoinDesk

Grayscale Files for Spot Avalanche ETFon Nasdaq - CoinDesk

Galaxy Digital Reaches \$200M Settlement Agreement With NYAG Over LUNA Investments - CoinDesk

French State Bank Bpifrance Plans \$27M Investment in Digital Assets - CoinDesk

UK Regulator Intends to Start Authorizing Crypto Firms in 2026 - CoinDesk

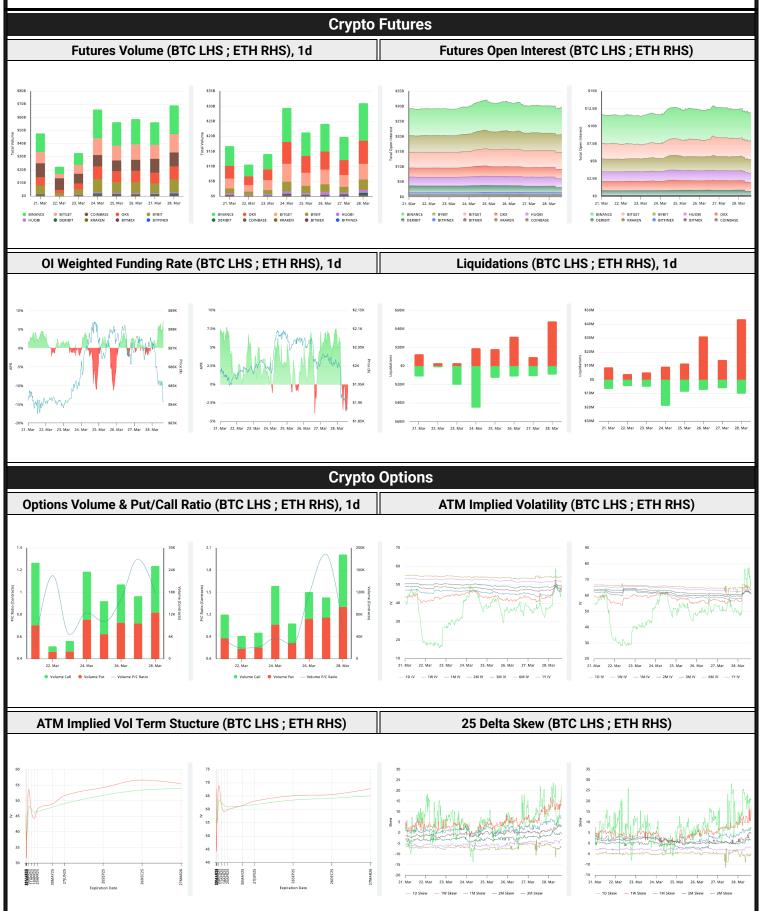
GameStop Prices Bitcoin Notes at \$29.85 - CoinDesk

Sei Foundation Explores Buying 23andMe to Put Genetic Data on Blockchain - CoinDesk

Tokenized Gold Hits Record \$1.4B Market Cap as Trading Volumes Soar in March - CoinDesk

Avalanche, Gelato launch enterprise sovereign chains for institutions - Cointelegraph







About GSR

GSR has over a decade of extensive experience in the crypto market, serving as a trusted liquidity provider and active, multi-stage investor. Our suite of services includes OTC Trading, Derivatives, and Market Making. GSR is actively involved in every major sector of the digital asset ecosystem, working with token issuers, institutional investors, miners, and leading trading venues.

For more information or if we can help with anything, please see gsr.io or contact us at gsr@gsr.io.

Follow GSR for more content: <u>Twitter Telegram LinkedIn</u>

	Authors					
Brian Rudick, Senior Strategist	<u>Twitter</u>	<u>Telegram</u>				
Carlos Guzman, Research Analyst	<u>Twitter</u>	<u>Telegram</u>				
Toe Bautista, Research Analyst	<u>Twitter</u>	<u>Telegram</u>				

Required Disclosures

This material is provided by GSR (the "Firm") solely for informational purposes. It is not intended to be advice or a recommendation to buy, sell or hold any investment mentioned. Investors should form their own views in relation to any proposed investment.

It is intended only for sophisticated, institutional investors and does not constitute an offer or commitment, a solicitation of an offer or commitment, or any advice or recommendation, to enter into or conclude any transaction (whether on the terms shown or otherwise), or to provide investment services in any state or country where such an offer or solicitation or provision would be illegal. The Firm is not and does not act as an advisor or fiduciary in providing this material.

This material is not an independent research report, and has not been prepared in accordance with any legal requirements by any regulator (including the FCA, FINRA or CFTC) designed to promote the independence of investment research.

This material is not independent of the Firm's proprietary interests, which may conflict with the interests of any counterparty of the Firm. The Firm may trade investments discussed in this material for its own account, may trade contrary to the views expressed in this material, and may have positions in other related instruments. The Firm is not subject to any prohibition on

Information contained herein is based on sources considered to be reliable, but is not guaranteed to be accurate or complete. Any opinions or estimates expressed herein reflect a judgment made by the author(s) as of the date of publication, and are subject to change without notice. The Firm does not plan to update this information.

dealing ahead of the dissemination of this material.

Trading and investing in digital assets involves significant risks including price volatility and illiquidity and may not be suitable for all investors. The Firm is not liable whatsoever for any direct or consequential loss arising from the use of this material. Copyright of this material belongs to GSR. Neither this material nor any copy thereof may be taken, reproduced or redistributed, directly or indirectly, without prior written permission of GSR.

Please see here for additional Regulatory Legal Notices relevant to US, UK and Singapore

Notes & Sources

All options data is based on Deribit and derivatives graphics are from Laevitas. Market returns are based on price returns for the following ETFs: VOO, QQQ, EWU, EWG, EWJ, and EWH. Onchain volumes are not considered and thus certain token volumes may be understated (e.g., stETH).

CoinGecko	Santiment	DefiLlama	CoinMarketCap	Laevitas
L2Beat	Google Finance	TradingView	Deribit	WorldCoinIndex

Cryptorank Investing.com NFT Price Floor CryptoSlate