

	Crypto Leaderboard									
Rank	Name	Ticker	Price	24h	7d	30d	24h Vol \$m	MC \$m	1-Year Chart	
1	Bitcoin	BTC	\$85,112	2%	-3%	-10%	26,284	1,689,056	~~~~~~	
2	Ethereum	ETH	\$1,908	4%	-8%	-24%	16,047	230,280	~~~~~	
3	Tether	USDT	\$1.00	0%	0%	0%	27,404	143,989	~~~~~~~~~~~~~~~~~~~~~~~~~~~~~~~~~~~~~~	
4	XRP Ledger	XRP	\$2.13	1%	-13%	-27%	3,709	124,258		
5	BNB	BNB	\$609	0%	-3%	-2%	1,613	88,863	~~~~~~	
6	Solana	SOL	\$126	1%	-12%	-29%	3,620	64,807	~~~~~~~~~~~~~~~~~~~~~~~~~~~~~~~~~~~~~~	
7	USD Coin	USDC	\$1.00	0%	0%	0%	6,346	60,050	mahmm	
8	Dogecoin	DOGE	\$0.17	3%	-10%	-28%	1,212	25,579	~~~~	
9	Cardano	ADA	\$0.68	2%	-9%	-40%	725	24,416	~~~~	
10	TRON	TRX	\$0.24	-1%	4%	-3%	551	22,490		

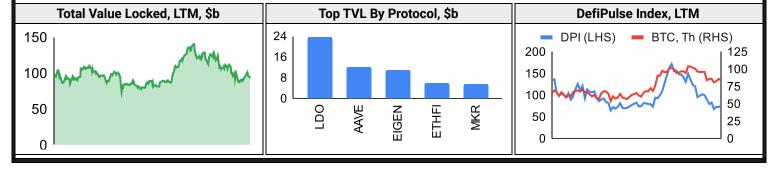
Top & Bottom Performers - Top 100 Tokens

24h		7 Days		30 Days		90 Days		365 Days	
EOS	9%	EOS	19%	CRO	25%	OM	66%	OM	837%
RENDER	7%	LBTC	17%	TON	14%	GT	35%	BGB	327%
PEPE	7%	TON	11%	EOS	7%	PI	16%	XRP	249%
SUI	6%	MKR	7%	BGB	3%	WBT	14%	WBT	231%
KCS	-2%	BONK	-16%	ADA	-40%	STX	-62%	LBTC	-80%
PI	-3%	OP	-16%	LBTC	-41%	FET	-63%	IMX	-82%
JUP	-3%	JUP	-25%	TRUMP	-44%	THETA	-64%	STX	-83%
IP	-6%	IMX	-25%	JUP	-49%	LBTC	-74%	FET	-83%

Category Performance

outegery i offermance											
Category	7d	30d	90d	180d	365d	Ecosystem	7d	30d	90d	180d	365d
CEXs	-4%	-4%	-17%	34%	6%	Tron	2%	-6%	-21%	17%	28%
Privacy	-6%	-12%	-32%	17%	-25%	Ethereum	-9%	-19%	-47%	1%	-49%
Lending	-6%	-18%	-30%	-6%	-37%	Cosmos	-11%	-21%	-49%	-32%	-68%
IoT/Data/Comp.	-11%	-20%	-49%	-24%	-63%	Avalanche	-10%	-22%	-43%	-12%	-50%
DEX	-10%	-21%	-50%	-12%	-59%	Solana	-8%	-22%	-46%	-26%	-67%
Currency	-10%	-21%	-27%	67%	15%	BSC	-12%	-23%	-47%	-34%	-62%
Other DeFi	-12%	-22%	-11%	23%	-26%	Polygon	-11%	-25%	-49%	-24%	-63%
Smart Contract	-11%	-24%	-43%	-5%	-47%	Polkadot	-13%	-29%	-54%	-28%	-66%
Meme	-12%	-24%	-51%	-6%	-50%	80% _I			1-Year E	BTC Domin	ance
Gaming/Entertai	-11%	-24%	-55%	-25%	-71%	65%					
Scaling	-14%	-35%	-58%	-35%	-77%	50%				-	

DeFi





BNB

SOL

DOGE

0.67

0.75

0.81

0.68

0.71

0.73

0.39

0.53

0.54

0.59

0.62

0.69

April 1, 2025

	Trading Volume													
	Aggregat	te Volume	es by Pro	oduct, \$b		Top Der	Top Derivatives Exchanges, \$m and bps Top Spot Exchan					nang	jes, \$m	
Produc	t	1d	7d	30d	O/I	Exchange	1d Vol O/I Mkr Tkr Exchange Mkts				1d Vol			
Spot		33	219.65	1280	n/a	Binance	56,434	20,236	2.0	4.0	Binanc	e 1,8	83	16,703
Perpetu	uals	179	1,010	6,170	1,180	ОКХ	26,599	6,348	2.0	5.0	Bybit	1,2	10	2,616
Futures	3	0	1	7	1	Bybit	22,399	12,750	2.0	5.5	Coinba	ase 43	37	2,560
Options	3	0	0	2	n/a	Bitget	21,135	13,207	2.0	6.0	Upbit	45	59	1,662
Daily S	Spot Volu	me, Top 1	100 Toke	ens Last 2	20d, \$b	Top Volui	me, 1d, \$m	Top Vo	lume, %	20d Av	g Low	v Volum	e, %	20d Avg
100	Curren	t - 3N	/I Ago	6M Ago	0	USDT	58,268	RET	Н	245%		GT		41%
750						BTC	28,046	EOS	3	237%	RS	SETH		50%
500		••		*******	****	ETH	15,203	KCS		235%		OKB		55%
250	******					USDC	9,040	WEET		224%		CRO		56%
0 -					_	FDUSD	5,486	SUSI	DE	203%		OM		57%
	Traditional Finance													
	,	Globa	al Equity	Markets	1				SPY	vs. BTC,	, LTM			
	US	US Grwth	UK	Germany	Japan	HK	125,000							650
1D	-2%	-3%	1%	-1%	-2%	-1%	100,000 75,000		بر بیاب		WWW.	W. Contract	Dy	600 550
7D	-2%	-2%	-2%	-2%	-3%	-2%	50,000	And the second		~~~	~		,	500
90D	-7%	-10%	-4%	16%	2%	5%	25,000		- SP	Y(RHS)	— B	TC (LHS	5)	450
365D	6%	6%	11%	18%	-3%	13%	0 —							J 400
		10-Ye	ar Treas	ury Yield	s				Comr	nodities	& FX			
	US	Brazil	UK	Germany	Japan	HK		WTI	Gas	Go	old US	SD/EUR	US	SD/JPY
Last	4.15%	14.93%	4.71%	2.68%	1.49%	3.36%	Last	71.1	3.97	' ()	0.93		149.4
1d Chg	-0.09	-0.18	0.07	0.00	-0.01	-0.06	1d % Chg	-0.5%	-3.7%	63.	.8%	0.3%		-0.4%
						Vol	atility							
		Ann	ualized \	/olatility				Rolling	3M Anr	nualized	Volatili	ity, LTM		
	втс	ETH	XRP	BNB	SOL	DOGE	80%	- S	PX =	BTC	— ETH	Н		
30D	60%	83%	105%	57%	108%	105%			~~/ _{~~}					L-,
90D	52%	78%	118%	54%	112%	103%	40%	4			4		•	سمما
180D	51%	72%	121%	54%	95%	111%								
365D	51%	69%	97%	53%	88%	98%	0%							_
						Corre	lations							
		Intra-Cry	pto Corr	elations, l	LTM			Roll	ling 3M	Correla	tions, L	.TM		
	втс	ETH	XRP	BNB	SOL	DOGE	0.80 vs. US		-					
втс				1	ı	l	0.40	_ 4			-	BTC	7	ETH
ETH	0.81						0.40	June 1	W		**		V	V
		0.51					0.00							
XRP	0.52	0.51		ı			1.00 vs. BT	С						

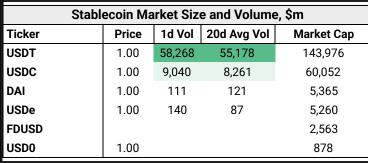
0.20

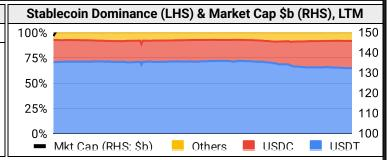
XRPBNB

■ SOL ■ DOGE



Stablecoins





Transactions (m/day), Rolling 90-Day Average, LTM

Ethereum Mainnet & Layer 2s

Mainnet & Layer 2 Transactions (m/day) and L2 TVL (\$m)									
Network	1d	30d Avg	TVL	Tech Type					
Base	7.6	228.7		Optimistic Rollup					
Taiko Alethia	2.2	75.0							
Arbitrum One	2.6	64.8		Optimistic Rollup					
World Chain	1.4	45.7							
Soneium	1.4	40.7							
Ethereum	1.3	36.0	-	mainnet					
OP Mainnet	1.0	30.4		Optimistic Rollup					
Abstract	0.4	20.5							
Starknet	0.8	16.4		ZK Rollup					
Blast	0.5	14 8		Ontimistic Rollun					

Layer 2 Token Performance & Market Cap (\$b)									
	MNT	ARB	OP	MOVE	X				
24h Return	+0.08%	+0.29%	+1.60%	-1%	+0.06%				
Market Cap	\$ 2.67	\$ 1.54	\$ 1.23	\$ 1.11	\$ 940.52				

NFTs and DAOs

NFT Co	llection	Stats (\$;	Volume,	MC in \$r	n)	DAO Treasury Amount (\$m) and Composition					
Collection	Floor	% Listed	3M Ret.	3M Vol	Market Cap	DAO	Treasury	Stables	BTC/ETH	Own Tokens	Other
CryptoPunks	81,254	41%	-33%	66,302	813	Mantle	2,563	1%	3%	92%	5%
Bored Ape Yacht C	29,259	54%	-40%	49,583	293	Uniswap	2,337	0%	0%	100%	0%
Pudgy Penguins	19,363	56%	-73%	193,147	172	Optimism	1,473	0%	0%	100%	0%
Autoglyphs	228,938	33%	-47%	2,954	117	ENS	1,168	3%	5%	91%	1%
Mutant Ape Yacht	4,737	60%	-49%	25,603	93	Arbitrum	964	0%	1%	99%	0%
Chromie Squiggle l	8,127	28%	-48%	1,879	81	Ethereum	469	0%	98%	0%	2%
Mad Lads	6,463	64%	-42%	16,186	64	Golem	246	0%	85%	15%	0%
Fidenza by Tyler H	60,611	51%	-59%	1,289	61	Sky	217	47%	0%	53%	0%
Milady Maker	5,932	53%	-55%	62,932	59	Gnosis	215	11%	5%	48%	36%
Doodles	5,867	39%	-67%	70,933	59	Olympus	204	80%	0%	20%	0%

Crypto News

Gunzilla Games' GUN token hits \$68M market cap within hours of launch - Blockworks

Zodia Custody CFO Jonathan Hugh Left the Crypto Firm Earlier This Year - CoinDesk

Bitcoin Miner Hut 8 Could Look to Acquire a Hyperscaler, Clear Street Says - CoinDesk

Crypto Exchange OKX Appoints Linda Lacewell as Chief Legal Officer - CoinDesk

Metaplanet Ups Bitcoin Holding to Over 4K BTC, Rakes Up Another 696 BTC - CoinDesk

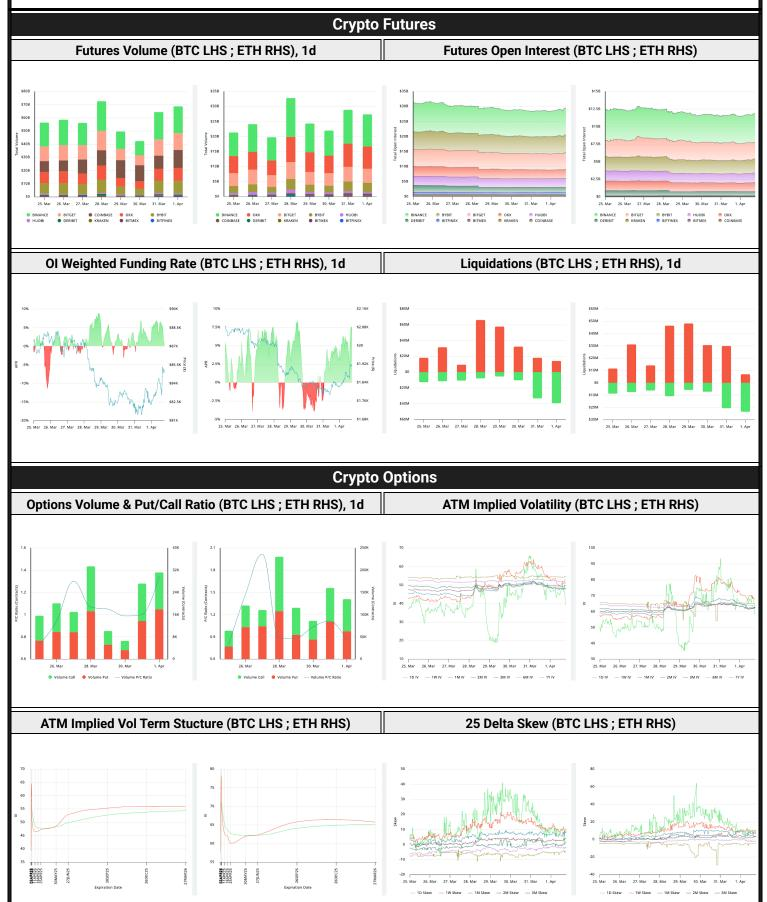
Ethereum Reclaims No. 1 Spot as Leading DEX Chain for First Time Since September, Overtakes Solana - CoinDesk

Grayscale files S-3 for Digital Large Cap ETF - Cointelegraph

Bybit to shut down NFT marketplace as trading volumes decline - Cointelegraph

Binance ends Tether USDT trading in Europe to comply with MiCA rules - Cointelegraph







About GSR

GSR has over a decade of extensive experience in the crypto market, serving as a trusted liquidity provider and active, multi-stage investor. Our suite of services includes OTC Trading, Derivatives, and Market Making. GSR is actively involved in every major sector of the digital asset ecosystem, working with token issuers, institutional investors, miners, and leading trading venues.

For more information or if we can help with anything, please see gsr.io or contact us at gsr@gsr.io.

Follow GSR for more content: <u>Twitter Telegram LinkedIn</u>

		Authors		
Brian	Rudick, Senior Strategist	<u>Twitter</u>	<u>Telegram</u>	
Carlos	s Guzman, Research Analyst	<u>Twitter</u>	<u>Telegram</u>	
Toe B	autista, Research Analyst	<u>Twitter</u>	<u>Telegram</u>	

Required Disclosures

This material is provided by GSR (the "Firm") solely for informational purposes. It is not intended to be advice or a recommendation to buy, sell or hold any investment mentioned. Investors should form their own views in relation to any proposed investment.

It is intended only for sophisticated, institutional investors and does not constitute an offer or commitment, a solicitation of an offer or commitment, or any advice or recommendation, to enter into or conclude any transaction (whether on the terms shown or otherwise), or to provide investment services in any state or country where such an offer or solicitation or provision would be illegal. The Firm is not and does not act as an advisor or fiduciary in providing this material.

This material is not an independent research report, and has not been prepared in accordance with any legal requirements by any regulator (including the FCA, FINRA or CFTC) designed to promote the independence of investment research.

This material is not independent of the Firm's proprietary interests, which may conflict with the interests of any counterparty of the Firm. The Firm may trade investments discussed in this material for its own account, may trade contrary to the views expressed in this material, and may have positions in other related instruments. The Firm is not subject to any prohibition on dealing ahead of the dissemination of this material.

Information contained herein is based on sources considered to be reliable, but is not guaranteed to be accurate or complete. Any opinions or estimates expressed herein reflect a judgment made by the author(s) as of the date of publication, and are subject to change without notice. The Firm does not plan to update this information.

Trading and investing in digital assets involves significant risks including price volatility and illiquidity and may not be suitable for all investors. The Firm is not liable whatsoever for any direct or consequential loss arising from the use of this material. Copyright of this material belongs to GSR. Neither this material nor any copy thereof may be taken, reproduced or redistributed, directly or indirectly, without prior written permission of GSR.

Please see here for additional Regulatory Legal Notices relevant to US, UK and Singapore

Notes & Sources

All options data is based on Deribit and derivatives graphics are from Laevitas. Market returns are based on price returns for the following ETFs: VOO, QQQ, EWU, EWG, EWJ, and EWH. Onchain volumes are not considered and thus certain token volumes may be understated (e.g., stETH).

CoinGecko	Santiment	DefiLlama	CoinMarketCap	Laevitas
L2Beat	Google Finance	TradingView	Deribit	WorldCoinIndex

Cryptorank Investing.com NFT Price Floor CryptoSlate