

	Crypto Leaderboard											
Rank	Name	Ticker	Price	24h	7d	30d	24h Vol \$m	MC \$m	1-Year Chart			
1	Bitcoin	BTC	\$81,961	-5%	-6%	-6%	52,822	1,626,610	~~~~~~			
2	Ethereum	ETH	\$1,784	-6%	-11%	-18%	25,191	215,226	~~~~			
3	Tether	USDT	\$1.00	0%	0%	0%	44,509	144,179	~~~~~~~~~~~~~~~~~~~~~~~~~~~~~~~~~~~~~~			
4	XRP Ledger	XRP	\$2.05	-5%	-12%	-16%	6,331	119,244				
5	BNB	BNB	\$586	-3%	-8%	1%	1,625	85,614	\sim			
6	USD Coin	USDC	\$1.00	0%	0%	0%	17,888	60,806	www.			
7	Solana	SOL	\$115	-12%	-17%	-20%	7,625	59,017	~~~~~			
8	Dogecoin	DOGE	\$0.16	-9%	-17%	-20%	1,653	23,574				
9	Cardano	ADA	\$0.64	-7%	-13%	-32%	1,121	22,939				
10	TRON	TRX	\$0.24	-1%	0%	-3%	722	22,378				

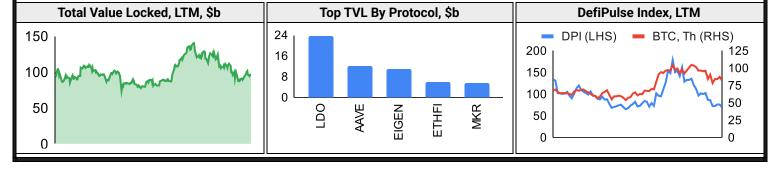
Top & Bottom Performers - Top 100 Tokens

24h		7 Days		30 Days		90 D	ays	365 Days	
DEXE	4%	EOS	43%	EOS	55%	OM	63%	OM	864%
ОМ	1%	XAUT	2%	CRO	28%	GT	22%	XRP	257%
FDUSD	1%	SUSDE	0%	TON	15%	PI	20%	BGB	228%
ATOM	1%	TRX	0%	ATOM	9%	XAUT	18%	WBT	227%
TIA	-13%	IMX	-26%	HBAR	-33%	BONK	-70%	STX	-82%
PEPE	-15%	TIA	-26%	LBTC	-39%	FET	-70%	FET	-83%
ENA	-15%	ENA	-29%	JUP	-40%	ENA	-75%	IMX	-83%
HYPE	-16%	JUP	-30%	TRUMP	-40%	LBTC	-75%	LBTC	-85%

Category Performance

Category	7d	30d	90d	180d	365d	Ecosystem	7d	30d	90d	180d	365d
CEXs	-8%	-1%	-23%	24%	12%	Tron	-1%	-4%	-25%	16%	31%
Privacy	-9%	-3%	-38%	9%	-23%	Cosmos	-14%	-13%	-55%	-38%	-68%
DEX	-15%	-12%	-57%	-19%	-58%	Ethereum	-16%	-13%	-56%	-9%	-49%
IoT/Data/Comp.	-18%	-14%	-58%	-34%	-65%	Solana	-11%	-15%	-53%	-35%	-64%
Currency	-13%	-15%	-36%	55%	17%	BSC	-18%	-17%	-54%	-42%	-62%
Smart Contract	-14%	-16%	-51%	-11%	-45%	Avalanche	-17%	-17%	-52%	-22%	-50%
Meme	-18%	-16%	-59%	-16%	-47%	Polygon	-17%	-18%	-57%	-33%	-63%
Other DeFi	-16%	-16%	-28%	20%	-35%	Polkadot	-19%	-24%	-61%	-38%	-66%
Gaming/Entertai	-17%	-17%	-61%	-33%	-70%	80%			1-Year E	TC Domin	ance
Lending	-15%	-17%	-40%	-16%	-37%	65%					
Scaling	-20%	-30%	-65%	-44%	-78%	50%					

DeFi





1d Chg

-0.14

-0.08

0.06

0.00

0.00

影り	<u>Sh</u>	<u> </u>			April	3, 202	5					
	Trading Volume											
Aggregat	e Volum	es by Pro	duct, \$b)	Top Der	ivatives Exch	anges, \$	m and b	ps	Top Spot	Exchan	ges, \$m
Product	Exchange	1d Vol	O/I	Mkr	Tkr	Exchange	Mkts	1d Vol				
Spot	57	212.25	1180	n/a	Binance	85,114	19,649	2.0	4.0	Binance	1,888	22,852
Perpetuals	250	1,040	OKX	40,132	6,116	2.0	5.0	Bybit	1,210	4,007		
Futures 0 1 6 1				Bybit	35,381	12,047	2.0	5.5	Coinbase	437	4,717	
Options 0 0 2 n/a				Bitget	32,908	12,866	2.0	6.0	Upbit	459	2,469	
Daily Spot Volum	me, Top	100 Toke	ns Last 2	20d, \$b	Top Volur	me, 1d, \$m	Top Vo	lume, %	20d Avg	Low Vo	lume, %	20d Avg
100 Current	t == 3ľ	M Ago -	- 6M Ag	10	USDT	99,049	XAU	Т	358%	SUSD	E	7%
750					BTC	49,979	EOS	3	299%	RSETI	H	26%
500		•••			ETH	23,752	OND	0	235%	RETH	l	34%
250	•••••			100	USDC	16,959	KCS	3	231%	WEET	Н	68%
0					XRP	7,412	SOL	_	219%	GT		75%
	Traditional Finance											
	Glob	al Equity	Markets	3		SPY vs. BTC, LTM						
		1117	_									

		Globa	al Equity	Markets			SPY vs. BTC, LTM						
	US	US Grwth	UK	Germany	Japan	НК	125,000						650
1D	1%	2%	0%	1%	0%	2%	100,000				man from	MANA	600
7D	-1%	-2%	1%	0%	-4%	1%	75,000 50,000	STANA .	-	white the same of	~~~		550 500
90D	-3%	-7%	-5%	18%	2%	8%	25,000			SPY(F	RHS) =	BTC (LHS	450
365D	9%	8%	12%	19%	-2%	13%	0 [`			400
		10-Ye	ar Treas	ury Yields	}					Commod	lities & F	X	
	US	Brazil	UK	Germany	Japan	НК		V	WTI	Gas	Gold	USD/EUR	USD/JPY
Last	4.06%	14.96%	4.58%	2.64%	1.35%	3.23%	Last	6	66.7	4.11	0	0.91	146.4

	Volatility												
		Ann	ualized \	/olatility			Rolling 3M Annualized Volatility, LTM						
	втс	ETH	XRP	BNB	SOL	DOGE	80% SPX BTC - ETH						
30D	53%	68%	84%	51%	85%	91%							
90D	52%	77%	118%	54%	111%	100%	40%						
180D	51%	73%	121%	54%	95%	112%							
365D 51% 69% 97% 53% 88% 97% 0 %													
	Correlations												

-0.06

1d % Chg

-7.0%

1.4%

62.1%

-1.4%

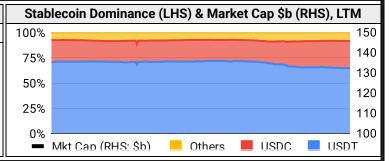
-1.9%

		Intra-Cry	pto Corre	elations, l	LTM		Rolling 3M Correlations, LTM					
	втс	ETH	XRP	BNB	SOL	DOGE	0.80 vs. US Equities					
втс							0.40 BTC ETH					
ETH	0.81											
XRP	0.52	0.51					0.00 1.00 vs. BTC					
BNB	0.67	0.68	0.39				1.00					
SOL	0.76	0.71	0.53	0.59								
DOGE	0.81	0.73	0.54	0.62	0.69		0.20 - ETH - XRP - BNB - SOL - DOGE					



Stablecoins





Transactions (m/day), Rolling 90-Day Average, LTM

Ethereum Mainnet & Layer 2s

Mainnet & Lay	er 2 Tra	nsactions	(m/day) and L2 TVL (\$m)
Network	1d	30d Avg	TVL	Tech Type
Base	7.4	226.4		Optimistic Rollup
Taiko Alethia	2.0	74.6		
Arbitrum One	2.7	65.3		Optimistic Rollup
World Chain	1.5	45.6		
Soneium	0.8	40.5		
Ethereum	1.3	36.1	=	mainnet
OP Mainnet	1.0	30.2		Optimistic Rollup
Abstract	0.5	19.4		
Starknet	0.6	17.2		ZK Rollup
Blast	0.5	14.8		Optimistic Rollup

Layer 2 Token Performance & Market Cap (\$b)												
	MNT ARB OP MOVE STX											
24h Return	-7%	-8%	-7%	-3%	-7%							
Market Cap	\$ 2.50	\$ 1.40	\$ 1.11	\$1.06	\$876.62							

NFTs and DAOs

NFT Co	llection	Stats (\$;	Volume,	MC in \$r	n)	DAO Treasury Amount (\$m) and Composition					
Collection	Floor	% Listed	3M Ret.	3M Vol	Market Cap	DAO	Treasury	Stables	BTC/ETH	Own Tokens	Other
CryptoPunks	76,023	41%	-40%	66,121	760	Mantle	2,409	1%	3%	92%	5%
Bored Ape Yacht C	27,043	54%	-50%	48,497	270	Uniswap	2,118	0%	0%	100%	0%
Pudgy Penguins	17,434	56%	-77%	190,228	155	Optimism	1,329	0%	0%	100%	0%
Autoglyphs	214,200	33%	-52%	2,954	110	ENS	1,035	3%	5%	91%	1%
Mutant Ape Yacht	4,338	60%	-56%	25,332	85	Arbitrum	853	0%	1%	99%	0%
Chromie Squiggle l	7,923	28%	-52%	1,893	79	Ethereum	476	0%	91%	0%	9%
Mad Lads	5,803	64%	-61%	15,046	58	Golem	229	0%	86%	14%	0%
Fidenza by Tyler H	56,709	51%	-63%	1,289	57	Gnosis	218	13%	5%	45%	37%
Milady Maker	5,137	53%	-62%	62,604	51	Sky	207	49%	0%	51%	0%
Doodles	5,125	39%	-72%	70,166	51	AAVE	182	31%	5%	50%	14%

Crypto News

Grayscale Expands Bitcoin Offerings With 2 New ETFs - ETF.com

Exclusive: WisdomTree Connect expands to Base, Arbitrum, Avalanche and Optimism - Blockworks

<u>US equities, cryptocurrencies fall on Trump's sweeping global tariffs</u> - <u>Blockworks</u>

Babylon Genesis to launch as a Bitcoin-secured L1 and liquidity hub - Blockworks

Crypto-Friendly Prime Broker Hidden Road in Active Takeover Talks: Sources - CoinDesk

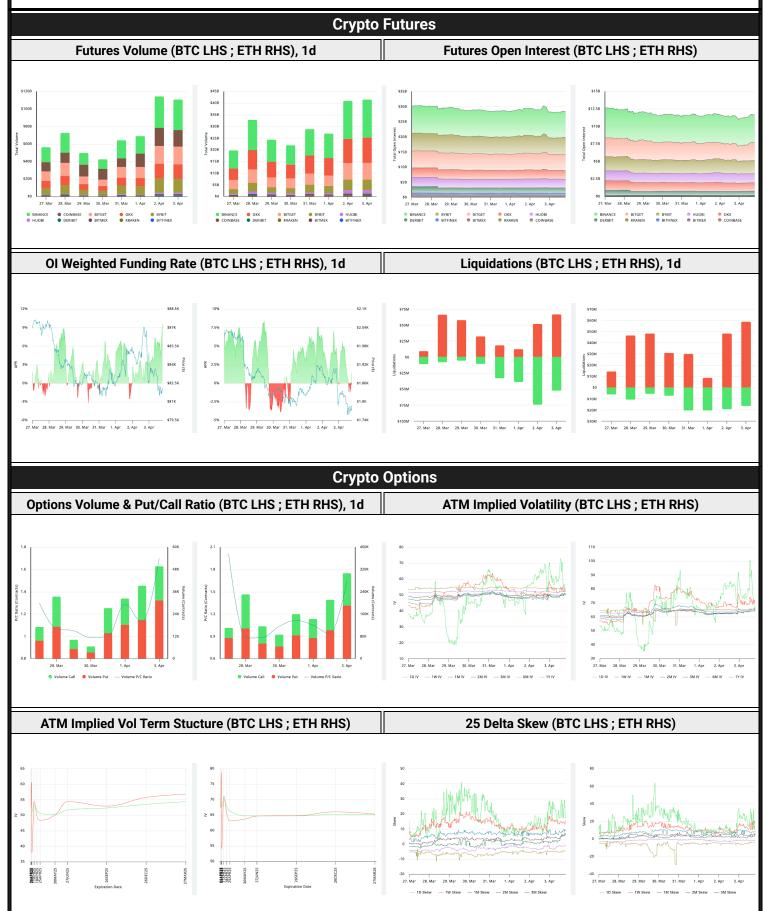
Illinois to Drop Staking Lawsuit Against Coinbase - CoinDesk

Investment Firm Republic to Acquire Crypto Trader INX Digital for Up to \$60M - CoinDesk

U.S. SEC Nominee Atkins Gets Confirmation Nod From Senate Banking Committee - CoinDesk

Ethereum Developers Lock in May 7 for Pectra Upgrade - CoinDesk







About GSR

GSR has over a decade of extensive experience in the crypto market, serving as a trusted liquidity provider and active, multi-stage investor. Our suite of services includes OTC Trading, Derivatives, and Market Making. GSR is actively involved in every major sector of the digital asset ecosystem, working with token issuers, institutional investors, miners, and leading trading venues.

For more information or if we can help with anything, please see gsr.io or contact us at gsr@gsr.io.

Follow GSR for more content: <u>Twitter Telegram LinkedIn</u>

	Authors		
Brian Rudick, Senior Strategist	Twitter	_Telegram	
Carlos Guzman, Research Analyst	Twitter	<u>Telegram</u>	
Toe Bautista, Research Analyst	<u>Twitter</u>	<u>Telegram</u>	

Required Disclosures

This material is provided by GSR (the "Firm") solely for informational purposes. It is not intended to be advice or a recommendation to buy, sell or hold any investment mentioned. Investors should form their own views in relation to any proposed investment.

It is intended only for sophisticated, institutional investors and does not constitute an offer or commitment, a solicitation of an offer or commitment, or any advice or recommendation, to enter into or conclude any transaction (whether on the terms shown or otherwise), or to provide investment services in any state or country where such an offer or solicitation or provision would be illegal. The Firm is not and does not act as an advisor or fiduciary in providing this material.

This material is not an independent research report, and has not been prepared in accordance with any legal requirements by any regulator (including the FCA, FINRA or CFTC) designed to promote the independence of investment research.

This material is not independent of the Firm's proprietary interests, which may conflict with the interests of any counterparty of the Firm. The Firm may trade investments discussed in this material for its own account, may trade contrary to the views expressed in this material, and may have positions in other related instruments. The Firm is not subject to any prohibition on dealing ahead of the dissemination of this material.

Information contained herein is based on sources considered to be reliable, but is not guaranteed to be accurate or complete. Any opinions or estimates expressed herein reflect a judgment made by the author(s) as of the date of publication, and are subject to change without notice. The Firm does not plan to update this information.

Trading and investing in digital assets involves significant risks including price volatility and illiquidity and may not be suitable for all investors. The Firm is not liable whatsoever for any direct or consequential loss arising from the use of this material. Copyright of this material belongs to GSR. Neither this material nor any copy thereof may be taken, reproduced or redistributed, directly or indirectly, without prior written permission of GSR.

Please see here for additional Regulatory Legal Notices relevant to US, UK and Singapore

Notes & Sources

All options data is based on Deribit and derivatives graphics are from Laevitas. Market returns are based on price returns for the following ETFs: VOO, QQQ, EWU, EWG, EWJ, and EWH. Onchain volumes are not considered and thus certain token volumes may be understated (e.g., stETH).

CoinGecko	Santiment	DefiLlama	CoinMarketCap	Laevitas
L2Beat	Google Finance	TradingView	Deribit	WorldCoinIndex

Cryptorank Investing.com NFT Price Floor CryptoSlate